Multi-Task Feature Learning for Knowledge Graph Enhanced Recommendation

Hongwei Wang^{1,2}, Fuzheng Zhang³, Miao Zhao⁴, Wenjie Li⁴, Xing Xie², Minyi Guo^{1*}

¹Shanghai Jiao Tong University, Shanghai, China ²Microsoft Research Asia, Beijing, China ³Meituan-Dianping Group, Beijing, China ⁴The Hong Kong Polytechnic University, Hong Kong, China wanghongwei55@gmail.com,zhangfuzheng@meituan.com,{csmiaozhao,cswjli}@comp.polyu.edu.hk,

xingx@microsoft.com,guo-my@cs.sjtu.edu.cn

ABSTRACT

Collaborative filtering often suffers from sparsity and cold start problems in real recommendation scenarios, therefore, researchers and engineers usually use side information to address the issues and improve the performance of recommender systems. In this paper, we consider knowledge graphs as the source of side information. We propose MKR, a Multi-task feature learning approach for Knowledge graph enhanced Recommendation. MKR is a deep end-to-end framework that utilizes knowledge graph embedding task to assist recommendation task. The two tasks are associated by cross&compress units, which automatically share latent features and learn high-order interactions between items in recommender systems and entities in the knowledge graph. We prove that cross&compress units have sufficient capability of polynomial approximation, and show that MKR is a generalized framework over several representative methods of recommender systems and multi-task learning. Through extensive experiments on real-world datasets, we demonstrate that MKR achieves substantial gains in movie, book, music, and news recommendation, over state-of-theart baselines. MKR is also shown to be able to maintain satisfactory performance even if user-item interactions are sparse.

KEYWORDS

Recommender systems; Knowledge graph; Multi-task learning

ACM Reference Format:

Hongwei Wang^{1,2}, Fuzheng Zhang³, Miao Zhao⁴, Wenjie Li⁴, Xing Xie², Minyi Guo¹. 2019. Multi-Task Feature Learning for Knowledge Graph Enhanced Recommendation. In *Proceedings of the 2019 World Wide Web Conference (WWW '19), May 13–17, 2019, San Francisco, CA, USA*. ACM, New York, NY, USA, 11 pages. https://doi.org/10.1145/3308558.3313411

1 INTRODUCTION

Recommender systems (RS) aims to address the information explosion and meet users personalized interests. One of the most popular recommendation techniques is collaborative filtering (CF) [11],

© 2019 IW3C2 (International World Wide Web Conference Committee), published under Creative Commons CC-BY 4.0 License.

ACM ISBN 978-1-4503-6674-8/19/05.

https://doi.org/10.1145/3308558.3313411

which utilizes users' historical interactions and makes recommendations based on their common preferences. However, CF-based methods usually suffer from the sparsity of user-item interactions and the cold start problem. Therefore, researchers propose using *side information* in recommender systems, including social networks [10], attributes [30], and multimedia (e.g., texts [29], images [40]). *Knowledge graphs* (KGs) are one type of side information for RS, which usually contain fruitful facts and connections about items. Recently, researchers have proposed several academic and commercial KGs, such as NELL¹, DBpedia², Google Knowledge Graph³ and Microsoft Satori⁴. Due to its high dimensionality and heterogeneity, a KG is usually pre-processed by *knowledge graph embedding* (KGE) methods [27], which embeds entities and relations into low-dimensional vector spaces while preserving its inherent structure.

Existing KG-aware methods

Inspired by the success of applying KG in a wide variety of tasks, researchers have recently tried to utilize KG to improve the performance of recommender systems [31, 32, 39, 40, 45]. Personalized Entity Recommendation (PER) [39] and Factorization Machine with Group lasso (FMG) [45] treat KG as a heterogeneous information network, and extract meta-path/meta-graph based latent features to represent the connectivity between users and items along different types of relation paths/graphs. It should be noted that PER and FMG rely heavily on manually designed meta-paths/meta-graphs, which limits its application in generic recommendation scenarios. Deep Knowledge-aware Network (DKN) [32] designs a CNN framework to combine entity embeddings with word embeddings for news recommendation. However, the entity embeddings are required in advance of using DKN, causing DKN to lack an endto-end way of training. Another concern about DKN is that it can hardly incorporate side information other than texts. RippleNet [31] is a memory-network-like model that propagates users' potential preferences in the KG and explores their hierarchical interests. But the importance of relations is weakly characterized in RippleNet, because the embedding matrix of a relation R can hardly be trained to capture the sense of importance in the quadratic form $\mathbf{v}^{\mathsf{T}}\mathbf{R}\mathbf{h}$ (v and h are embedding vectors of two entities). Collaborative Knowledge base Embedding (CKE) [40] combines CF with structural knowledge, textual knowledge, and visual knowledge in a unified framework. However, the KGE module in CKE (i.e., TransR [13]) is more suitable for in-graph applications (such as KG

^{*}M. Guo is the corresponding author. This work was partially sponsored by the National Basic Research 973 Program of China (2015CB352403) and National Natural Science Foundation of China (61272291).

This paper is published under the Creative Commons Attribution 4.0 International (CC-BY 4.0) license. Authors reserve their rights to disseminate the work on their personal and corporate Web sites with the appropriate attribution.

WWW '19, May 13-17, 2019, San Francisco, CA, USA

¹http://rtw.ml.cmu.edu/rtw/

²http://wiki.dbpedia.org/

³https://developers.google.com/knowledge-graph/

⁴https://searchengineland.com/library/bing/bing-satori

completion and link prediction) rather than recommendation. In addition, the CF module and the KGE module are loosely coupled in CKE under a Bayesian framework, making the supervision from KG less obvious for recommender systems.

The proposed approach

To address the limitations of previous work, we propose MKR, a multi-task learning (MTL) approach for knowledge graph enhanced recommendation. MKR is a generic, end-to-end deep recommendation framework, which aims to utilize KGE task to assist recommendation task⁵. Note that the two tasks are not mutually independent, but are highly correlated since an item in RS may associate with one or more entities in KG. Therefore, an item and its corresponding entity are likely to have a similar proximity structure in RS and KG, and share similar features in low-level and non-task-specific latent feature spaces [15]. We will further validate the similarity in the experiments section. To model the shared features between items and entities, we design a cross&compress unit in MKR. The cross&compress unit explicitly models high-order interactions between item and entity features, and automatically control the cross knowledge transfer for both tasks. Through cross&compress units, representations of items and entities can complement each other, assisting both tasks in avoiding fitting noises and improving generalization. The whole framework can be trained by alternately optimizing the two tasks with different frequencies, which endows MKR with high flexibility and adaptability in real recommendation scenarios.

We probe the expressive capability of MKR and show, through theoretical analysis, that the cross&compress unit is capable of approximating sufficiently high order feature interactions between items and entities. We also show that MKR is a generalized framework over several representative methods of recommender systems and multi-task learning, including factorization machines [22, 23], deep&cross network [34], and cross-stitch network [18]. Empirically, we evaluate our method in four recommendation scenarios, i.e., movie, book, music, and news recommendations. The results demonstrate that MKR achieves substantial gains over state-ofthe-art baselines in both click-through rate (CTR) prediction (e.g., 11.6% *AUC* improvements on average for movies) and top-*K* recommendation (e.g., 66.4% *Recall@*10 improvements on average for books). MKR is also shown to maintain satisfactory performance even when user-item interactions are sparse.

Contribution

It is worth noticing that the problem studied in this paper can also be modelled as *cross-domain recommendation* [26] or *transfer learning* [21], since we care more about the performance of recommendation task. However, the key observation is that though cross-domain recommendation and transfer learning have single objective for the target domain, their loss functions still contain constraint terms for measuring data distribution in the source domain or similarity between two domains. In our proposed MKR, the KGE task serves as the constraint term *explicitly* to provide regularization for recommender systems. We would like to emphasize that the major contribution of this paper is exactly modeling the problem as multi-task learning: We go a step further than cross-domain recommendation and transfer learning by finding that the intertask similarity is helpful to not only recommender systems but also knowledge graph embedding, as shown in theoretical analysis and experiment results.

2 OUR APPROACH

In this section, we first formulate the knowledge graph enhanced recommendation problem, then introduce the framework of MKR and present the design of the cross&compress unit, recommendation module and KGE module in detail. We lastly discuss the learning algorithm for MKR.

2.1 **Problem Formulation**

We formulate the knowledge graph enhanced recommendation problem in this paper as follows. In a typical recommendation scenario, we have a set of *M* users $\mathcal{U} = \{u_1, u_2, ..., u_M\}$ and a set of N items $\mathcal{V} = \{v_1, v_2, ..., v_N\}$. The user-item interaction matrix $\mathbf{Y} \in \mathbb{R}^{M \times N}$ is defined according to users' implicit feedback, where $y_{uv} = 1$ indicates that user u engaged with item v, such as behaviors of clicking, watching, browsing, or purchasing; otherwise $y_{uv} = 0$. Additionally, we also have access to a knowledge graph G, which is comprised of entity-relation-entity triples (h, r, t). Here h, r, and tdenote the head, relation, and tail of a knowledge triple, respectively. For example, the triple (Quentin Tarantino, film.director.film, Pulp Fiction) states the fact that Quentin Tarantino directs the film Pulp Fiction. In many recommendation scenarios, an item $v \in \mathcal{V}$ may associate with one or more entities in G. For example, in movie recommendation, the item "Pulp Fiction" is linked with its namesake in a knowledge graph, while in news recommendation, news with the title "Trump pledges aid to Silicon Valley during tech meeting" is linked with entities "Donald Trump" and "Silicon Valley" in a knowledge graph.

Given the user-item interaction matrix Y as well as the knowledge graph \mathcal{G} , we aim to predict whether user u has potential interest in item v with which he has had no interaction before. Our goal is to learn a prediction function $\hat{y}_{uv} = \mathcal{F}(u, v | \Theta, Y, \mathcal{G})$, where \hat{y}_{uv} denotes the probability that user u will engage with item v, and Θ is the model parameters of function \mathcal{F} .

2.2 Framework

The framework of MKR is illustrated in Figure 1a. MKR consists of three main components: recommendation module, KGE module, and cross&compress units. (1) The recommendation module on the left takes a user and an item as input, and uses a multi-layer perceptron (MLP) and cross&compress units to extract short and dense features for the user and the item, respectively. The extracted features are then fed into another MLP together to output the predicted probability. (2) Similar to the left part, the KGE module in the right part also uses multiple layers to extract features from the head and relation of a knowledge triple, and outputs the representation of the predicted tail under the supervision of a score function f and the real tail. (3) The recommendation module and the KGE module are bridged by specially designed cross&compress units. The proposed unit can automatically learn high-order feature interactions of items in recommender systems and entities in the knowledge graph.

 $^{^5{\}rm KGE}$ task can also benefit from recommendation task empirically as shown in the experiments section.

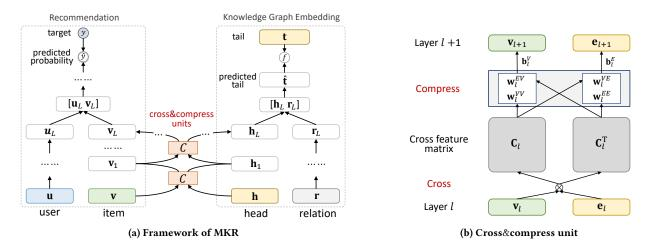


Figure 1: (a) The framework of MKR. The left and right part illustrate the recommendation module and the KGE module, respectively, which are bridged by the cross&compress units. (b) Illustration of a cross&compress unit. The cross&compress unit generates a cross feature matrix from item and entity vectors by *cross* operation, and outputs their vectors for the next layer by *compress* operation.

2.3 Cross&compress Unit

To model feature interactions between items and entities, we design a cross&compress unit in MKR framework. As shown in Figure 1b, for item v and one of its associated entities e, we first construct $d \times d$ pairwise interactions of their latent feature $\mathbf{v}_l \in \mathbb{R}^d$ and $\mathbf{e}_l \in \mathbb{R}^d$ from layer l:

$$\mathbf{C}_{l} = \mathbf{v}_{l} \mathbf{e}_{l}^{\top} = \begin{bmatrix} v_{l}^{(1)} e_{l}^{(1)} & \cdots & v_{l}^{(1)} e_{l}^{(d)} \\ \cdots & \cdots & \cdots \\ v_{l}^{(d)} e_{l}^{(1)} & \cdots & v_{l}^{(d)} e_{l}^{(d)} \end{bmatrix},$$
(1)

where $C_l \in \mathbb{R}^{d \times d}$ is the cross feature matrix of layer l, and d is the dimension of hidden layers. This is called the *cross* operation, since each possible feature interaction $v_l^{(i)} e_l^{(j)}, \forall (i,j) \in \{1, ..., d\}^2$ between item v and its associated entity e is modeled explicitly in the cross feature matrix. We then output the feature vectors of items and entities for the next layer by projecting the cross feature matrix into their latent representation spaces:

$$\begin{aligned} \mathbf{v}_{l+1} &= \mathbf{C}_{l} \mathbf{w}_{l}^{VV} + \mathbf{C}_{l}^{\top} \mathbf{w}_{l}^{EV} + \mathbf{b}_{l}^{V} = \mathbf{v}_{l} \mathbf{e}_{l}^{\top} \mathbf{w}_{l}^{VV} + \mathbf{e}_{l} \mathbf{v}_{l}^{\top} \mathbf{w}_{l}^{EV} + \mathbf{b}_{l}^{V}, \\ \mathbf{e}_{l+1} &= \mathbf{C}_{l} \mathbf{w}_{l}^{VE} + \mathbf{C}_{l}^{\top} \mathbf{w}_{l}^{EE} + \mathbf{b}_{l}^{E} = \mathbf{v}_{l} \mathbf{e}_{l}^{\top} \mathbf{w}_{l}^{VE} + \mathbf{e}_{l} \mathbf{v}_{l}^{\top} \mathbf{w}_{l}^{EE} + \mathbf{b}_{l}^{E}, \end{aligned}$$
(2)

where $\mathbf{w}_l^{\cdot} \in \mathbb{R}^d$ and $\mathbf{b}_l^{\cdot} \in \mathbb{R}^d$ are trainable weight and bias vectors. This is called the *compress* operation, since the weight vectors project the cross feature matrix from $\mathbb{R}^{d \times d}$ space back to the feature spaces \mathbb{R}^d . Note that in Eq. (2), the cross feature matrix is compressed along both horizontal and vertical directions (by operating on C_l and C_l^{\top}) for the sake of symmetry, but we will provide more insights of the design in Section 3.2. For simplicity, the cross&compress unit is denoted as:

$$[\mathbf{v}_{l+1}, \mathbf{e}_{l+1}] = C(\mathbf{v}_l, \mathbf{e}_l), \tag{3}$$

and we use a suffix [v] or [e] to distinguish its two outputs in the following of this paper. Through cross&compress units, MKR can

adaptively adjust the weights of knowledge transfer and learn the relevance between the two tasks.

It should be noted that cross&compress units should only exist in low-level layers of MKR, as shown in Figure 1a. This is because: (1) In deep architectures, features usually transform from general to specific along the network, and feature transferability drops significantly in higher layers with increasing task dissimilarity [38]. Therefore, sharing high-level layers risks to possible negative transfer, especially for the heterogeneous tasks in MKR. (2) In highlevel layers of MKR, item features are mixed with user features, and entity features are mixed with relation features. The mixed features are not suitable for sharing since they have no explicit association.

2.4 Recommendation Module

The input of the recommendation module in MKR consists of two raw feature vectors **u** and **v** that describe user *u* and item *v*, respectively. **u** and **v** can be customized as one-hot ID [8], attributes [30], bag-of-words [29], or their combinations, based on the application scenario. Given user *u*'s raw feature vector **u**, we use an *L*-layer MLP to extract his latent condensed feature⁶:

$$\mathbf{u}_L = \mathcal{M}(\mathcal{M}(\cdots \mathcal{M}(\mathbf{u}))) = \mathcal{M}^L(\mathbf{u}), \tag{4}$$

where $\mathcal{M}(\mathbf{x}) = \sigma(\mathbf{W}\mathbf{x}+\mathbf{b})$ is a fully-connected neural network layer⁷ with weight **W**, bias **b**, and nonlinear activation function $\sigma(\cdot)$. For item v, we use *L* cross&compress units to extract its feature:

$$\mathbf{v}_{L} = \mathbb{E}_{\boldsymbol{e}\sim\mathcal{S}(\boldsymbol{v})} \left[\boldsymbol{C}^{L}(\mathbf{v}, \mathbf{e})[\mathbf{v}] \right],$$
(5)

where S(v) is the set of associated entities of item v.

After having user u's latent feature \mathbf{u}_L and item v's latent feature \mathbf{v}_L , we combine the two pathways by a predicting function f_{RS} ,

 $^{^6}$ We use the exponent notation L in Eq. (4) and following equations in the rest of this paper for simplicity, but note that the parameters of L layers are actually different. 7 Exploring a more elaborate design of layers in the recommendation module is an important direction of future work.

for example, inner product or an H-layer MLP. The final predicted probability of user u engaging item v is:

$$\hat{y}_{uv} = \sigma \big(f_{RS}(\mathbf{u}_L, \mathbf{v}_L) \big). \tag{6}$$

2.5 Knowledge Graph Embedding Module

Knowledge graph embedding is to embed entities and relations into continuous vector spaces while preserving their structure. Recently, researchers have proposed a great many KGE methods, including translational distance models [2, 13] and semantic matching models [14, 19]. In MKR, we propose a deep semantic matching architecture for KGE module. Similar to the recommendation module, for a given knowledge triple (h, r, t), we first utilize multiple cross&compress units and nonlinear layers to process the raw feature vectors of head h and relation r (including ID [13], types [36], textual description [35], etc.), respectively. Their latent features are then concatenated together, followed by a K-layer MLP for predicting tail t:

$$\begin{aligned} \mathbf{h}_{L} &= \mathbb{E}_{\upsilon \sim \mathcal{S}(h)} \left[\mathcal{C}^{L}(\mathbf{v}, \mathbf{h})[\mathbf{e}] \right], \\ \mathbf{r}_{L} &= \mathcal{M}^{L}(\mathbf{r}), \\ \hat{\mathbf{t}} &= \mathcal{M}^{K} \left(\begin{bmatrix} \mathbf{h}_{L} \\ \mathbf{r}_{L} \end{bmatrix} \right), \end{aligned}$$
(7)

where S(h) is the set of associated items of entity h, and \hat{t} is the predicted vector of tail t. Finally, the score of the triple (h, r, t) is calculated using a score (similarity) function f_{KG} :

$$score(h, r, t) = f_{KG}(\mathbf{t}, \hat{\mathbf{t}}),$$
 (8)

where **t** is the real feature vector of *t*. In this paper, we use the normalized inner product $f_{KG}(\mathbf{t}, \hat{\mathbf{t}}) = \sigma(\mathbf{t}^{\top} \hat{\mathbf{t}})$ as the choice of score function [18], but other forms of (dis)similarity metrics can also be applied here such as KullbackâĂŞLeibler divergence.

2.6 Learning Algorithm

The complete loss function of MKR is as follows:

$$\begin{aligned} \mathcal{L} &= \mathcal{L}_{RS} + \mathcal{L}_{KG} + \mathcal{L}_{REG} \\ &= \sum_{u \in \mathcal{U}, v \in \mathcal{V}} \mathcal{J}(\hat{y}_{uv}, y_{uv}) \\ &- \lambda_1 \Big(\sum_{(h, r, t) \in \mathcal{G}} score(h, r, t) - \sum_{(h', r, t') \notin \mathcal{G}} score(h', r, t') \Big) \\ &+ \lambda_2 \|\mathbf{W}\|_2^2. \end{aligned}$$
(9)

In Eq. (9), the first term measures loss in the recommendation module, where *u* and *v* traverse the set of users and the items, respectively, and \mathcal{J} is the cross-entropy function. The second term calculates the loss in the KGE module, in which we aim to increase the score for all true triples while reducing the score for all false triples. The last item is the regularization term for preventing overfitting, λ_1 and λ_2 are the balancing parameters.⁸

Note that the loss function in Eq. (9) traverses all possible useritem pairs and knowledge triples. To make computation more efficient, following [17], we use a negative sampling strategy during training.

The learning algorithm of MKR is presented in Algorithm 1, in which a training epoch consists of two stages: recommendation Algorithm 1 Multi-Task Training for MKR

Require: Interaction matrix Y, knowledge graph G

- **Ensure:** Prediction function $\mathcal{F}(u, v | \Theta, Y, \mathcal{G})$
- 1: Initialize all parameters
- 2: for number of training iteration do
 - // recommendation task
- 3: **for** *t* steps **do**
- 4: Sample minibatch of positive and negative interactions from Y;
- 5: Sample $e \sim S(v)$ for each item v in the minibatch;
- 6: Update parameters of F by gradient descent on Eq. (1)-(6), (9);

```
7: end for
```

// knowledge graph embedding task

- 8: Sample minibatch of true and false triples from \mathcal{G} ;
- 9: Sample $v \sim S(h)$ for each head *h* in the minibatch;
- Update parameters of F by gradient descent on Eq. (1)-(3), (7)-(9);

11: end for

task (line 3-7) and KGE task (line 8-10). In each iteration, we repeat training on recommendation task for t times (t is a hyper-parameter and normally t > 1) before training on KGE task once in each epoch, since we are more focused on improving recommendation performance. We will discuss the choice of t in the experiments section.

3 THEORETICAL ANALYSIS

In this section, we prove that cross&compress units have sufficient capability of polynomial approximation. We also show that MKR is a generalized framework over several representative methods of recommender systems and multi-task learning.

3.1 Polynomial Approximation

According to the Weierstrass approximation theorem [25], any function under certain smoothness assumption can be approximated by a polynomial to an arbitrary accuracy. Therefore, we examine the ability of high-order interaction approximation of the cross&compress unit. We show that cross&compress units can model the order of item-entity feature interaction up to exponential degree:

THEOREM 1. Denote the input of item and entity in MKR network as $\mathbf{v} = [v_1 \cdots v_d]^\top$ and $\mathbf{e} = [e_1 \cdots e_d]^\top$, respectively. Then the cross terms about \mathbf{v} and \mathbf{e} in $\|\mathbf{v}_L\|_1$ and $\|\mathbf{e}_L\|_1$ (the L1-norm of \mathbf{v}_L and \mathbf{e}_L) with maximal degree is $k_{\alpha,\beta}v_1^{\alpha_1}\cdots v_d^{\alpha_d}e_1^{\beta_1}\cdots e_d^{\beta_d}$, where $k_{\alpha,\beta} \in \mathbb{R}, \alpha_i, \beta_i \in \mathbb{N}$ for $i \in \{1, \cdots, d\}, \alpha_1 + \cdots + \alpha_d = 2^{L-1}$, and $\beta_1 + \cdots + \beta_d = 2^{L-1}$ ($L \ge 1, \mathbf{v}_0 = \mathbf{v}, \mathbf{e}_0 = \mathbf{e}$).

In recommender systems, $\prod_{i=1}^{d} v_i^{\alpha_i} e_i^{\beta_i}$ is also called *combina*torial feature, as it measures the interactions of multiple original features. Theorem 1 states that cross&compress units can automatically model the combinatorial features of items and entities for sufficiently high order, which demonstrates the superior approximation capacity of MKR as compared with existing work such as Wide&Deep [3], factorization machines [22, 23] and DCN [34]. The

 $^{^8\}lambda_1$ can be seen as the ratio of two learning rates for the two tasks.

proof of Theorem 1 is provided in the Appendix. Note that Theorem 1 gives a theoretical view of the polynomial approximation ability of the cross&compress unit rather than providing guarantees on its actual performance. We will empirically evaluate the cross&compress unit in the experiments section.

3.2 Unified View of Representative Methods

In the following we provide a unified view of several representative models in recommender systems and multi-task learning, by showing that they are restricted versions of or theoretically related to MKR. This justifies the design of cross&compress unit and conceptually explains its strong empirical performance as compared to baselines.

3.2.1 *Factorization machines.* Factorization machines [22, 23] are a generic method for recommender systems. Given an input feature vector, FMs model all interactions between variables in the input vector using factorized parameters, thus being able to estimate interactions in problems with huge sparsity such as recommender systems. The model equation for a 2-degree factorization machine is defined as

$$\hat{y}(\mathbf{x}) = w_0 + \sum_{i=1}^d w_i x_i + \sum_{i=1}^d \sum_{j=i+1}^d \langle \mathbf{v}_i, \mathbf{v}_j \rangle x_i x_j, \quad (10)$$

where x_i is the *i*-th unit of input vector **x**, *w*. is weight scalar, **v**. is weight vector, and $\langle \cdot, \cdot \rangle$ is dot product of two vectors. We show that the essence of FM is conceptually similar to an 1-layer cross&compress unit:

PROPOSITION 1. The L1-norm of \mathbf{v}_1 and \mathbf{e}_1 can be written as the following form:

$$\|\mathbf{v}_1\|_1 (or \ \|\mathbf{e}_1\|_1) = \left| b + \sum_{i=1}^d \sum_{j=1}^d \langle w_i, w_j \rangle v_i e_j \right|, \quad (11)$$

where $\langle w_i, w_j \rangle = w_i + w_j$ is the sum of two scalars.

It is interesting to notice that, instead of factorizing the weight parameter of $x_i x_j$ into the dot product of two vectors as in FM, the weight of term $v_i e_j$ is factorized into the sum of two scalars in cross&compress unit to reduce the number of parameters and increase robustness of the model.

3.2.2 Deep&Cross Network. DCN [34] learns explicit and high-order cross features by introducing the layers:

$$\mathbf{x}_{l+1} = \mathbf{x}_0 \mathbf{x}_l^\top \mathbf{w}_l + \mathbf{x}_l + \mathbf{b}_l, \tag{12}$$

where \mathbf{x}_l , \mathbf{w}_l , and \mathbf{b}_l are representation, weight, and bias of the *l*-th layer. We demonstrate the link between DCN and MKR by the following proposition:

PROPOSITION 2. In the formula of \mathbf{v}_{l+1} in Eq. (2), if we restrict \mathbf{w}_l^{VV} in the first term to satisfy $\mathbf{e}_l^{\top} \mathbf{w}_l^{VV} = 1$ and restrict \mathbf{e}_l in the second term to be \mathbf{e}_0 (and impose similar restrictions on \mathbf{e}_{l+1}), the cross&compress unit is then conceptually equivalent to DCN layer in the sense of multi-task learning:

$$\mathbf{v}_{l+1} = \mathbf{e}_0 \mathbf{v}_l^\top \mathbf{w}_l^{EV} + \mathbf{v}_l + \mathbf{b}_l^V,$$

$$\mathbf{e}_{l+1} = \mathbf{v}_0 \mathbf{e}_l^\top \mathbf{w}_l^{VE} + \mathbf{e}_l + \mathbf{b}_l^E.$$
 (13)

It can be proven that the polynomial approximation ability of the above DCN-equivalent version (i.e., the maximal degree of cross terms in \mathbf{v}_l and \mathbf{e}_l) is O(l), which is weaker than original cross&compress units with $O(2^l)$ approximation ability.

3.2.3 Cross-stitch Networks. Cross-stitch networks [18] is a multitask learning model in convolutional networks, in which the designed cross-stitch unit can learn a combination of shared and task-specific representations between two tasks. Specifically, given two activation maps x_A and x_B from layer l for both the tasks, cross-stitch networks learn linear combinations \tilde{x}_A and \tilde{x}_B of both the input activations and feed these combinations as input to the next layers' filters. The formula at location (i, j) in the activation map is

$$\begin{aligned} \tilde{x}_{A}^{ij} \\ \tilde{x}_{B}^{ij} \end{bmatrix} &= \begin{bmatrix} \alpha_{AA} & \alpha_{AB} \\ \alpha_{BA} & \alpha_{BB} \end{bmatrix} \begin{bmatrix} x_{A}^{ij} \\ x_{A}^{ij} \\ x_{B}^{ij} \end{bmatrix},$$
(14)

where α 's are trainable transfer weights of representations between task A and task B. We show that the cross-stitch unit in Eq. (14) is a simplified version of our cross&compress unit by the following proposition:

PROPOSITION 3. If we omit all biases in Eq. (2), the cross& compress unit can be written as

$$\begin{bmatrix} \mathbf{v}_{l+1} \\ \mathbf{e}_{l+1} \end{bmatrix} = \begin{bmatrix} \mathbf{e}_l^\top \mathbf{w}_l^{VV} & \mathbf{v}_l^\top \mathbf{w}_l^{EV} \\ \mathbf{e}_l^\top \mathbf{w}_l^{VE} & \mathbf{v}_l^\top \mathbf{w}_l^{EE} \end{bmatrix} \begin{bmatrix} \mathbf{v}_l \\ \mathbf{e}_l \end{bmatrix}.$$
 (15)

The transfer matrix in Eq. (15) serves as the cross-stitch unit $[\alpha_{AA} \alpha_{AB}; \alpha_{BA} \alpha_{BB}]$ in Eq. (14). Like cross-stitch networks, MKR network can decide to make certain layers task specific by setting $\mathbf{v}_l^{\top} \mathbf{w}_l^{EV} (\alpha_{AB})$ or $\mathbf{e}_l^{\top} \mathbf{w}_l^{VE} (\alpha_{BA})$ to zero, or choose a more shared representation by assigning a higher value to them. But the transfer matrix is more fine-grained in cross&compress unit, because the transfer weights are replaced from scalars to dot products of two vectors. It is rather interesting to notice that Eq. (15) can also be regarded as an *attention mechanism* [1], as the computation of transfer weights involves the feature vectors \mathbf{v}_l and \mathbf{e}_l themselves.

4 EXPERIMENTS

In this section, we evaluate the performance of MKR in four realworld recommendation scenarios: movie, book, music, and news⁹.

4.1 Datasets

We utilize the following four datasets in our experiments:

- **MovieLens-1M**¹⁰ is a widely used benchmark dataset in movie recommendations, which consists of approximately 1 million explicit ratings (ranging from 1 to 5) on the Movie-Lens website.
- **Book-Crossing**¹¹ dataset contains 1,149,780 explicit ratings (ranging from 0 to 10) of books in the Book-Crossing community.
- Last.FM¹² dataset contains musician listening information from a set of 2 thousand users from Last.fm online music system.

⁹The source code is available at https://github.com/hwwang55/MKR.

¹⁰https://grouplens.org/datasets/movielens/1m/

¹¹http://www2.informatik.uni-freiburg.de/~cziegler/BX/

¹²https://grouplens.org/datasets/hetrec-2011/

Dataset # interactions # KG triples Hyper-parameters # users # items MovieLens-1M 753,772 20,195 $L = 1, d = 8, t = 3, \lambda_1 = 0.5$ 6,036 2,347 Book-Crossing 17,860 14,910 139,746 19,793 $L = 1, d = 8, t = 2, \lambda_1 = 0.1$ Last.FM 1,872 3,846 42,346 15,518 $L = 2, d = 4, t = 2, \lambda_1 = 0.1$ $L = 3, d = 16, t = 5, \lambda_1 = 0.2$ **Bing-News** 141.487 535.145 1.025.192 1.545.217

Table 1: Basic statistics and hyper-parameter settings for the four datasets.

• **Bing-News** dataset contains 1,025,192 pieces of implicit feedback collected from the server logs of Bing News¹³ from October 16, 2016 to August 11, 2017. Each piece of news has a title and a snippet.

Since MovieLens-1M, Book-Crossing, and Last.FM are explicit feedback data (Last.FM provides the listening count as weight for each user-item interaction), we transform them into implicit feedback where each entry is marked with 1 indicating that the user has rated the item positively, and sample an unwatched set marked as 0 for each user. The threshold of positive rating is 4 for MovieLens-1M, while no threshold is set for Book-Crossing and Last.FM due to their sparsity.

We use Microsoft Satori to construct the KG for each dataset. We first select a subset of triples from the whole KG with a confidence level greater than 0.9. For MovieLens-1M and Book-Crossing, we additionally select a subset of triples from the sub-KG whose relation name contains "film" or "book" respectively to further reduce KG size.

Given the sub-KGs, for MovieLens-1M, Book-Crossing, and Last.FM, we collect IDs of all valid movies, books, or musicians by matching their names with tail of triples (*head*, *film.film.name*, *tail*), (*head*, *book.book.title*, *tail*), or (*head*, *type.object.name*, *tail*), respectively. For simplicity, items with no matched or multiple matched entities are excluded. We then match the IDs with the head and tail of all KG triples and select all well-matched triples from the sub-KG. The constructing process is similar for Bing-News except that: (1) we use entity linking tools to extract entities in news titles; (2) we do not impose restrictions on the names of relations since the entities in news titles are not within one particular domain. The basic statistics of the four datasets are presented in Table 1. Note that the number of users, items, and interactions are smaller than original datasets since we filtered out items with no corresponding entity in the KG.

4.2 Baselines

We compare our proposed MKR with the following baselines. Unless otherwise specified, the hyper-parameter settings of baselines are the same as reported in their original papers or as default in their codes.

PER [39] treats the KG as heterogeneous information networks and extracts meta-path based features to represent the connectivity between users and items. In this paper, we use manually designed user-item-attribute-item paths as features, i.e., "user-movie-director-movie", "user-movie-genre-movie", and "user-movie-star-movie" for MovieLens-20M; "user-book-author-book" and "user-book-genre-book"

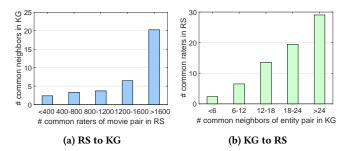


Figure 2: The correlation between the number of common neighbors of an item pair in KG and their number of common raters in RS.

for Book-Crossing; "user-musician-genre-musician", "usermusician-country-musician", and "user-musician-age-musician" (age is discretized) for Last.FM. Note that PER cannot be applied to news recommendation because it's hard to pre-define meta-paths for entities in news.

- **CKE** [40] combines CF with structural, textual, and visual knowledge in a unified framework for recommendation. We implement CKE as CF plus structural knowledge module in this paper. The dimension of user and item embeddings for the four datasets are set as 64, 128, 32, 64, respectively. The dimension of entity embeddings is 32.
- **DKN** [32] treats entity embedding and word embedding as multiple channels and combines them together in CNN for CTR prediction. In this paper, we use movie/book names and news titles as textual input for DKN. The dimension of word embedding and entity embedding is 64, and the number of filters is 128 for each window size 1, 2, 3.
- **RippleNet** [31] is a memory-network-like approach that propagates usersâĂŹ preferences on the knowledge graph for recommendation. The hyper-parameter settings for Last.FM are d = 8, H = 2, $\lambda_1 = 10^{-6}$, $\lambda_2 = 0.01$, $\eta = 0.02$.
- LibFM [23] is a widely used feature-based factorization model. We concatenate the raw features of users and items as well as the corresponding averaged entity embeddings learned from TransR [13] as input for LibFM. The dimension is {1, 1, 8} and the number of training epochs is 50. The dimension of TransR is 32.
- Wide&Deep [3] is a deep recommendation model combining a (wide) linear channel with a (deep) nonlinear channel. The input for Wide&Deep is the same as in LibFM. The dimension of user, item, and entity is 64, and we use a two-layer deep channel with dimension of 100 and 50 as well as a wide channel.

¹³ https://www.bing.com/news

Model	MovieLens-1M		Book-Crossing		Last.FM		Bing-News	
	AUC	ACC	AUC	ACC	AUC	ACC	AUC	ACC
PER	0.710 (-22.6%)	0.664 (-21.2%)	0.623 (-15.1%)	0.588 (-16.7%)	0.633 (-20.6%)	0.596 (-20.7%)	-	-
CKE	0.801 (-12.6%)	0.742 (-12.0%)	0.671 (-8.6%)	0.633 (-10.3%)	0.744 (-6.6%)	0.673 (-10.5%)	0.553 (-19.7%)	0.516 (-20.0%)
DKN	0.655 (-28.6%)	0.589 (-30.1%)	0.622 (-15.3%)	0.598 (-15.3%)	0.602 (-24.5%)	0.581 (-22.7%)	0.667 (-3.2%)	0.610 (-5.4%)
RippleNet	0.920 (+0.3%)	0.842 (-0.1%)	0.729 (-0.7%)	0.662 (-6.2%)	0.768 (-3.6%)	0.691 (-8.1%)	0.678 (-1.6%)	0.630 (-2.3%)
LibFM	0.892 (-2.7%)	0.812 (-3.7%)	0.685 (-6.7%)	0.640 (-9.3%)	0.777 (-2.5%)	0.709 (-5.7%)	0.640 (-7.1%)	0.591 (-8.4%)
Wide&Deep	0.898 (-2.1%)	0.820 (-2.7%)	0.712 (-3.0%)	0.624 (-11.6%)	0.756 (-5.1%)	0.688 (-8.5%)	0.651 (-5.5%)	0.597 (-7.4%)
MKR	0.917	0.843	0.734	0.704	0.797	0.752	0.689	0.645
MKR-1L	-	-	-	-	0.795 (-0.3%)	0.749 (-0.4%)	0.680 (-1.3%)	0.631 (-2.2%)
MKR-DCN	0.883 (-3.7%)	0.802 (-4.9%)	0.705 (-4.3%)	0.676 (-4.2%)	0.778 (-2.4%)	0.730 (-2.9%)	0.671 (-2.6%)	0.614 (-4.8%)
MKR-stitch	0.905 (-1.3%)	0.830 (-1.5%)	0.721 (-2.2%)	0.682 (-3.4%)	0.772 (-3.1%)	0.725 (-3.6%)	0.674 (-2.2%)	0.621 (-3.7%)

Table 2: The results of AUC and Accuracy in CTR prediction.

4.3 Experiments setup

In MKR, we set the number of high-level layers K = 1, f_{RS} as inner product, and $\lambda_2 = 10^{-6}$ for all three datasets, and other hyperparameter are given in Table 1. The settings of hyper-parameters are determined by optimizing AUC on a validation set. For each dataset, the ratio of training, validation, and test set is 6 : 2 : 2. Each experiment is repeated 3 times, and the average performance is reported. We evaluate our method in two experiment scenarios: (1) In click-through rate (CTR) prediction, we apply the trained model to each piece of interactions in the test set and output the predicted click probability. We use AUC and Accuracy to evaluate the performance of CTR prediction. (2) In top-K recommendation, we use the trained model to select K items with highest predicted click probability for each user in the test set, and choose *Precision@K* and *Recall@K* to evaluate the recommended sets.

4.4 Empirical study

We conduct an empirical study to investigate the correlation of items in RS and their corresponding entities in KG. Specifically, we aim to reveal how the number of common neighbors of an item pair in KG changes with their number of common raters in RS. To this end, we first randomly sample 1 million item pairs from MovieLens-1M. We then classify each pair into 5 categories based on the number of their common raters in RS, and count their average number of common neighbors in KG for each category. The result is presented in Figure 2a, which clearly shows that *if two items have more common raters in RS, they are likely to share more common neighbors in KG*. Figure 2b shows the positive correlation from an opposite direction. The above findings empirically demonstrate that *items share the similar structure of proximity in KG and RS*, thus the cross knowledge transfer of items benefits both recommendation and KGE tasks in MKR.

4.5 Results

4.5.1 *Comparison with baselines.* The results of all methods in CTR prediction and top-*K* recommendation are presented in Table 2 and Figure 3, 4, respectively, from which we have the following observations:

• PER performs poor on movie, book, and music recommendation because the user-defined meta-paths can hardly be optimal in reality. Moreover, PER cannot be applied to news recommendation since entities in news titles are not within one particular domain.

- CKE performs better in movie, book, and music recommendation than news. This may be because MovieLens-1M, Book-Crossing, and Last.FM are much denser than Bing-News, which is more favorable for the collaborative filtering part in CKE.
- DKN performs best in news recommendation compared with other baselines, but performs worst in other scenarios. This is because movie, book, and musician names are too short and ambiguous to provide useful information.
- RippleNet performs best among all baselines, and even outperforms MKR on MovieLens-1M. This demonstrates that RippleNet can precisely capture user interests, especially in the case where user-item interactions are dense. However, RippleNet is more sensitive to the density of datasets, as it performs worse than MKR in Book-Crossing, Last.FM, and Bing-News. We will further study their performance in sparse scenarios in Section 4.5.3.
- In general, our MKR performs best among all methods on the four datasets. Specifically, MKR achieves average *Accuracy* gains of 11.6%, 11.5%, 12.7%, and 8.7% in movie, book, music, and news recommendation, respectively, which demonstrates the efficacy of the multi-task learning framework in MKR. Note that the top-*K* metrics are much lower for Bing-News because the number of news is significantly larger than movies, books, and musicians.

4.5.2 *Comparison with MKR variants.* We further compare MKR with its three variants to demonstrate the efficacy of cross&compress unit:

- MKR-1L is MKR with one layer of cross&compress unit, which corresponds to FM model according to Proposition 1. Note that MKR-1L is actually MKR in the experiments for MovieLens-1M.
- MKR-DCN is a variant of MKR based on Eq. (13), which corresponds to DCN model.
- MKR-stitch is another variant of MKR corresponding to the cross-stitch network, in which the transfer weights in Eq. (15) are replaced by four trainable scalars.

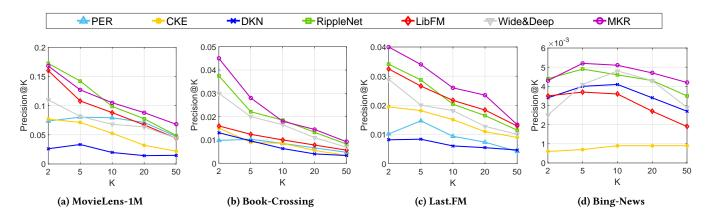


Figure 3: The results of *Precision@K* in top-*K* recommendation.

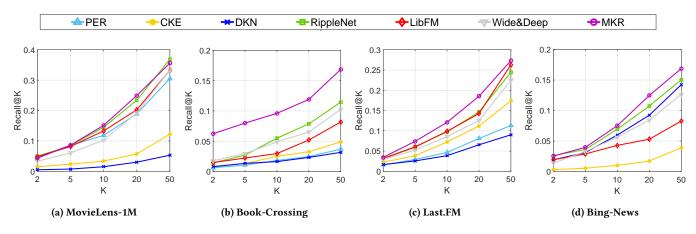


Figure 4: The results of *Recall@K* in top-*K* recommendation.

Table 3: Results of AUC on MovieLens-1M in CTR prediction with different ratios of training set r.

Model	r									
Wouei	10%	20%	30%	40%	50%	60%	70%	80%	90%	100%
PER	0.598	0.607	0.621	0.638	0.647	0.662	0.675	0.688	0.697	0.710
CKE	0.674	0.692	0.705	0.716	0.739	0.754	0.768	0.775	0.797	0.801
DKN	0.579	0.582	0.589	0.601	0.612	0.620	0.631	0.638	0.646	0.655
RippleNet	0.843	0.851	0.859	0.862	0.870	0.878	0.890	0.901	0.912	0.920
LibFM	0.801	0.810	0.816	0.829	0.837	0.850	0.864	0.875	0.886	0.892
Wide&Deep	0.788	0.802	0.809	0.815	0.821	0.840	0.858	0.876	0.884	0.898
MKR	0.868	0.874	0.881	0.882	0.889	0.897	0.903	0.908	0.913	0.917

From Table 2 we observe that MKR outperforms MKR-1L and MKR-DCN, which shows that modeling high-order interactions between item and entity features is helpful for maintaining decent performance. MKR also achieves better scores than MKR-stitch. This validates the efficacy of fine-grained control on knowledge transfer in MKR compared with the simple cross-stitch units.

4.5.3 *Results in sparse scenarios.* One major goal of using knowledge graph in MKR is to alleviate the sparsity and the cold start

problem of recommender systems. To investigate the efficacy of the KGE module in sparse scenarios, we vary the ratio of training set of MovieLens-1M from 100% to 10% (while the validation and test set are kept fixed), and report the results of *AUC* in CTR prediction for all methods. The results are shown in Table 3. We observe that the performance of all methods deteriorates with the reduce of the training set. When r = 10%, the *AUC* score decreases by 15.8%, 15.9%, 11.6%, 8.4%, 10.2%, 12.2% for PER, CKE, DKN, RippleNet, LibFM, and Wide&Deep, respectively, compared with

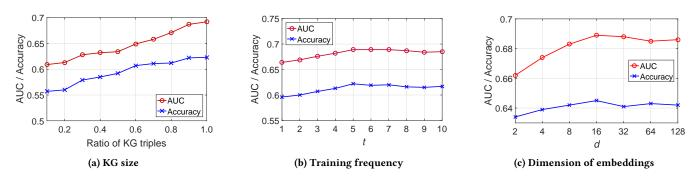


Figure 5: Parameter sensitivity of MKR on Bing-News w.r.t. (a) the size of the knowledge graph; (b) training frequency of the RS module *t*; and (c) dimension of embeddings *d*.

Table 4: The results of *RMSE* on the KGE module for the three datasets. "KGE" means only KGE module is trained, while "KGE + RS" means KGE module and RS module are trained together.

dataset	KGE	KGE + RS		
MovieLens-1M	0.319	0.302		
Book-Crossing	0.596	0.558		
Last.FM	0.480	0.471		
Bing-News	0.488	0.459		

the case when full training set is used (r = 100%). In contrast, the *AUC* score of MKR only decreases by 5.3%, which demonstrates that MKR can still maintain a decent performance even when the user-item interaction is sparse. We also notice that MKR performs better than RippleNet in sparse scenarios, which is accordance with our observation in Section 4.5.1 that RippleNet is more sensitive to the density of user-item interactions.

4.5.4 Results on KGE side. Although the goal of MKR is to utilize KG to assist with recommendation, it is still interesting to investigate whether the RS task benefits the KGE task, since the principle of multi-task learning is to leverage shared information to help improve the performance of all tasks [42]. We present the result of *RMSE* (rooted mean square error) between predicted and real vectors of tails in the KGE task in Table 4. Fortunately, we find that the existence of RS module can indeed reduce the prediction error by 1.9% ~ 6.4%. The results show that the cross&compress units are able to learn general and shared features that mutually benefit both sides of MKR.

4.6 Parameter Sensitivity

4.6.1 Impact of KG size. We vary the size of KG to further investigate the efficacy of usage of KG. The results of *AUC* on Bing-News are plotted in Figure 5a. Specifically, the *AUC* and *Accuracy* is enhanced by 13.6% and 11.8% with the KG ratio increasing from 0.1 to 1.0 in three scenarios, respectively. This is because the Bing-News dataset is extremely sparse, making the effect of KG usage rather obvious.

4.6.2 Impact of RS training frequency. We investigate the influence of parameters *t* in MKR by varying *t* from 1 to 10, while keeping

other parameters fixed. The results are presented in Figure 5b. We observe that MKR achieves the best performance when t = 5. This is because a high training frequency of the KGE module will mislead the objective function of MKR, while too small of a training frequency of KGE cannot make full use of the transferred knowledge from the KG.

4.6.3 Impact of embedding dimension. We also show how the dimension of users, items, and entities affects the performance of MKR in Figure 5c. We find that the performance is initially improved with the increase of dimension, because more bits in embedding layer can encode more useful information. However, the performance drops when the dimension further increases, as too large number of dimensions may introduce noises which mislead the subsequent prediction.

5 RELATED WORK

5.1 Knowledge Graph Embedding

The KGE module in MKR connects to a large body of work in KGE methods. KGE is used to embed entities and relations in a knowledge into low-dimensional vector spaces while still preserving the structural information [33]. KGE methods can be classified into the following two categories: (1) Translational distance models exploit distance-based scoring functions when learning representations of entities and relations, such as TransE [2], TransH [35], and TransR [13]; (2) Semantic matching models measure plausibility of knowledge triples by matching latent semantics of entities and relations, such as RESCAL [20], ANALOGY [19], and HolE [14]. Recently, researchers also propose incorporating auxiliary information, such as entity types [36], logic rules [24], and textual descriptions [46] to assist KGE. The above KGE methods can also be incorporated into MKR as the implementation of the KGE module, but note that the cross&compress unit in MKR needs to be redesigned accordingly. Exploring other designs of KGE module as well as the corresponding bridging unit is also an important direction of future work.

5.2 Multi-Task Learning

Multi-task learning is a learning paradigm in machine learning and its aim is to leverage useful information contained in multiple related tasks to help improve the generalization performance of all the tasks [42]. All of the learning tasks are assumed to be related to each other, and it is found that learning these tasks jointly can lead to performance improvement compared with learning them individually. In general, MTL algorithms can be classified into several categories, including feature learning approach [34, 41], low-rank approach [7, 16], task clustering approach [47], task relation learning approach [12], and decomposition approach [6]. For example, the cross-stitch network [41] determines the inputs of hidden layers in different tasks by a knowledge transfer matrix; Zhou et. al [47] aims to cluster tasks by identifying representative tasks which are a subset of the given *m* tasks, i.e., if task *T_i* is selected by task *T_j* as a representative task, then it is expected that model parameters for *T_j* are similar to those of *T_i*. MTL can also be combined with other learning paradigms to improve the performance of learning tasks further, including semi-supervised learning, active learning, unsupervised learning, and reinforcement learning.

Our work can be seen as an asymmetric multi-task learning framework [37, 43, 44], in which we aim to utilize the connection between RS and KG to help improve their performance, and the two tasks are trained with different frequencies.

5.3 Deep Recommender Systems

Recently, deep learning has been revolutionizing recommender systems and achieves better performance in many recommendation scenarios. Roughly speaking, deep recommender systems can be classified into two categories: (1) Using deep neural networks to process the raw features of users or items [5, 28-30, 40]; For example, Collaborative Deep Learning [29] designs autoencoders to extract short and dense features from textual input and feeds the features into a collaborative filtering module; DeepFM [5] combines factorization machines for recommendation and deep learning for feature learning in a neural network architecture. (2) Using deep neural networks to model the interaction among users and items [3, 4, 8, 9]. For example, Neural Collaborative Filtering [8] replaces the inner product with a neural architecture to model the user-item interaction. The major difference between these methods and ours is that MKR deploys a multi-task learning framework that utilizes the knowledge from a KG to assist recommendation.

6 CONCLUSIONS AND FUTURE WORK

This paper proposes MKR, a multi-task learning approach for knowledge graph enhanced recommendation. MKR is a deep and endto-end framework that consists of two parts: the recommendation module and the KGE module. Both modules adopt multiple nonlinear layers to extract latent features from inputs and fit the complicated interactions of user-item and head-relation pairs. Since the two tasks are not independent but connected by items and entities, we design a cross&compress unit in MKR to associate the two tasks, which can automatically learn high-order interactions of item and entity features and transfer knowledge between the two tasks. We conduct extensive experiments in four recommendation scenarios. The results demonstrate the significant superiority of MKR over strong baselines and the efficacy of the usage of KG.

For future work, we plan to investigate other types of neural networks (such as CNN) in MKR framework. We will also incorporate other KGE methods as the implementation of KGE module in MKR by redesigning the cross&compress unit.

APPENDIX

A Proof of Theorem 1

PROOF. We prove the theorem by induction: **Base case**: When l = 1,

$$\mathbf{v}_{1} = \mathbf{v}\mathbf{e}^{\top}\mathbf{w}_{0}^{VV} + \mathbf{e}\mathbf{v}^{\top}\mathbf{w}_{0}^{EV} + \mathbf{b}_{0}^{V}$$

$$= \left[v_{1}\sum_{i=1}^{d}e_{i}w_{0}^{VV(i)}\cdots v_{d}\sum_{i=1}^{d}e_{i}w_{0}^{VV(i)}\right]^{\top}$$

$$+ \left[e_{1}\sum_{i=1}^{d}v_{i}w_{0}^{EV(i)}\cdots e_{d}\sum_{i=1}^{d}v_{i}w_{0}^{EV(i)}\right]^{\top}$$

$$+ \left[b_{0}^{V(0)}\cdots b_{0}^{V(d)}\right]^{\top}.$$

Therefore, we have

$$\begin{split} \|\mathbf{v}_1\|_1 &= \left|\sum_{j=1}^d v_j \sum_{i=1}^d e_i w_0^{VV(i)} + \sum_{j=1}^d e_j \sum_{i=1}^d v_i w_0^{EV(i)} + \sum_{i=1}^d b_0^{V(d)}\right| \\ &= \left|\sum_{i=1}^d \sum_{j=1}^d (w_0^{EV(i)} + w_0^{VV(j)}) v_i e_j + \sum_{i=1}^d b_0^{V(d)}\right|. \end{split}$$

It is clear that the cross terms about **v** and **e** with maximal degree is $k_{\alpha,\beta}v_ie_j$, so we have $\alpha_1 + \cdots + \alpha_d = 1 = 2^{1-1}$, and $\beta_1 + \cdots + \beta_d = 1 = 2^{1-1}$ for **v**₁. The proof for **e**₁ is similar.

Induction step: Suppose $\alpha_1 + \cdots + \alpha_d = 2^{l-1}$ and $\beta_1 + \cdots + \beta_d = 2^{l-1}$ hold for the maximal-degree term *x* and *y* in $||\mathbf{v}_l||_1$ and $||\mathbf{e}_l||_1$. Since $||\mathbf{v}_l||_1 = \left|\sum_{i=1}^d v_l^{(i)}\right|$ and $||\mathbf{e}_l||_1 = \left|\sum_{i=1}^d e_l^{(i)}\right|$, without loss of generosity, we assume that *x* and *y* exist in $v_l^{(a)}$ and $e_l^{(b)}$, respectively. Then for l + 1, we have

$$\|\mathbf{v}_{l+1}\|_1 = \sum_{i=1}^d \sum_{j=1}^d (w_l^{EV(i)} + w_l^{VV(j)}) v_l^{(i)} e_l^{(j)} + \sum_{i=1}^d b_l^{V(d)}.$$

Obviously, the maximal-degree term in $\|\mathbf{v}_{l+1}\|_1$ is the cross term xy in $v_l^{(a)}e_l^{(b)}$. Since we have $\alpha_1 + \cdots + \alpha_d = 2^{l-1}$ and $\beta_1 + \cdots + \beta_d = 2^{l-1}$ for both x and y, the degree of cross term xy therefore satisfies $\alpha_1 + \cdots + \alpha_d = 2^{(l+1)-1}$ and $\beta_1 + \cdots + \beta_d = 2^{(l+1)-1}$. The proof for $\|\mathbf{e}_{l+1}\|_1$ is similar.

B Proof of Proposition 1

PROOF. In the proof of Theorem 1 in Appendix A, we have shown that

$$\|\mathbf{v}_1\|_1 = \left|\sum_{i=1}^d \sum_{j=1}^d (w_0^{EV(i)} + w_0^{VV(j)}) v_i e_j + \sum_{i=1}^d b_0^{V(d)}\right|.$$

It is easy to see that $w_i = w_0^{EV(i)}$, $w_j = w_0^{VV(j)}$, and $b = \sum_{i=1}^d b_0^{V(d)}$. The proof is similar for $\|\mathbf{e}_1\|_1$.

We omit the proofs for Proposition 2 and Proposition 3 as they are straightforward.

REFERENCES

- Dzmitry Bahdanau, Kyunghyun Cho, and Yoshua Bengio. 2015. Neural machine translation by jointly learning to align and translate. In Proceedings of the 3rd International Conference on Learning Representations.
- [2] Antoine Bordes, Nicolas Usunier, Alberto Garcia-Duran, Jason Weston, and Oksana Yakhnenko. 2013. Translating embeddings for modeling multi-relational data. In Advances in Neural Information Processing Systems. 2787–2795.
- [3] Heng-Tze Cheng, Levent Koc, Jeremiah Harmsen, Tal Shaked, Tushar Chandra, Hrishi Aradhye, Glen Anderson, Greg Corrado, Wei Chai, Mustafa Ispir, et al. 2016. Wide & deep learning for recommender systems. In Proceedings of the 1st Workshop on Deep Learning for Recommender Systems. ACM, 7–10.
- [4] Paul Covington, Jay Adams, and Emre Sargin. 2016. Deep neural networks for youtube recommendations. In Proceedings of the 10th ACM Conference on Recommender Systems. ACM, 191–198.
- [5] Huifeng Guo, Ruiming Tang, Yunming Ye, Zhenguo Li, and Xiuqiang He. 2017. DeepFM: A Factorization-Machine based Neural Network for CTR Prediction. In Proceedings of the 26th International Joint Conference on Artificial Intelligence.
- [6] Lei Han and Yu Zhang. 2015. Learning tree structure in multi-task learning. In Proceedings of the 21th ACM SIGKDD International Conference on Knowledge Discovery and Data Mining. ACM, 397–406.
- [7] Lei Han and Yu Zhang. 2016. Multi-Stage Multi-Task Learning with Reduced Rank.. In AAAI. 1638–1644.
- [8] Xiangnan He, Lizi Liao, Hanwang Zhang, Liqiang Nie, Xia Hu, and Tat-Seng Chua. 2017. Neural collaborative filtering. In Proceedings of the 26th International Conference on World Wide Web. 173–182.
- [9] Po-Sen Huang, Xiaodong He, Jianfeng Gao, Li Deng, Alex Acero, and Larry Heck. 2013. Learning deep structured semantic models for web search using clickthrough data. In CIKM. ACM, 2333–2338.
- [10] Mohsen Jamali and Martin Ester. 2010. A matrix factorization technique with trust propagation for recommendation in social networks. In Proceedings of the 4th ACM conference on Recommender systems. ACM, 135–142.
- [11] Yehuda Koren, Robert Bell, and Chris Volinsky. 2009. Matrix factorization techniques for recommender systems. Computer 42, 8 (2009).
- [12] Giwoong Lee, Eunho Yang, and Sung Hwang. 2016. Asymmetric multi-task learning based on task relatedness and loss. In *International Conference on Machine Learning*. 230–238.
- [13] Yankai Lin, Zhiyuan Liu, Maosong Sun, Yang Liu, and Xuan Zhu. 2015. Learning Entity and Relation Embeddings for Knowledge Graph Completion.. In *The 29th* AAAI Conference on Artificial Intelligence. 2181–2187.
- [14] Hanxiao Liu, Yuexin Wu, and Yiming Yang. 2017. Analogical Inference for Multi-Relational Embeddings. In Proceedings of the 34th International Conference on Machine Learning. 2168–2178.
- [15] Mingsheng Long, Zhangjie Cao, Jianmin Wang, and S Yu Philip. 2017. Learning Multiple Tasks with Multilinear Relationship Networks. In Advances in Neural Information Processing Systems. 1593–1602.
- [16] Andrew M McDonald, Massimiliano Pontil, and Dimitris Stamos. 2014. Spectral k-support norm regularization. In Advances in Neural Information Processing Systems. 3644–3652.
- [17] Tomas Mikolov, Ilya Sutskever, Kai Chen, Greg S Corrado, and Jeff Dean. 2013. Distributed representations of words and phrases and their compositionality. In Advances in Neural Information Processing Systems. 3111–3119.
- [18] Ishan Misra, Abhinav Shrivastava, Abhinav Gupta, and Martial Hebert. 2016. Cross-stitch networks for multi-task learning. In Proceedings of the IEEE Conference on Computer Vision and Pattern Recognition. 3994–4003.
- [19] Maximilian Nickel, Lorenzo Rosasco, Tomaso A Poggio, et al. 2016. Holographic Embeddings of Knowledge Graphs.. In *The 30th AAAI Conference on Artificial Intelligence*. 1955–1961.
- [20] Maximilian Nickel, Volker Tresp, and Hans-Peter Kriegel. 2011. A Three-Way Model for Collective Learning on Multi-Relational Data. In Proceedings of the 28th International Conference on Machine Learning. 809–816.
- [21] Sinno Jialin Pan, Qiang Yang, et al. 2010. A survey on transfer learning. IEEE Transactions on knowledge and data engineering 22, 10 (2010), 1345–1359.
- [22] Steffen Rendle. 2010. Factorization machines. In Proceedings of the 10th IEEE International Conference on Data Mining. IEEE, 995–1000.
- [23] Steffen Rendle. 2012. Factorization machines with libfm. ACM Transactions on Intelligent Systems and Technology (TIST) 3, 3 (2012), 57.
- [24] Tim Rocktäschel, Sameer Singh, and Sebastian Riedel. 2015. Injecting logical background knowledge into embeddings for relation extraction. In Proceedings of the 2015 Conference of the North American Chapter of the Association for Computational Linguistics: Human Language Technologies. 1119–1129.
- [25] Walter Rudin et al. 1964. Principles of mathematical analysis. Vol. 3. McGraw-hill New York.

- [26] Jie Tang, Sen Wu, Jimeng Sun, and Hang Su. 2012. Cross-domain collaboration recommendation. In Proceedings of the 18th ACM SIGKDD international conference on Knowledge discovery and data mining. ACM, 1285–1293.
- [27] Hongwei Wang, Jia Wang, Jialin Wang, Miao Zhao, Weinan Zhang, Fuzheng Zhang, Xing Xie, and Minyi Guo. 2018. Graphgan: Graph representation learning with generative adversarial nets. In AAAI. 2508–2515.
- [28] Hongwei Wang, Jia Wang, Miao Zhao, Jiannong Cao, and Minyi Guo. 2017. Joint Topic-Semantic-aware Social Recommendation for Online Voting. In Proceedings of the 2017 ACM on Conference on Information and Knowledge Management. ACM, 347–356.
- [29] Hao Wang, Naiyan Wang, and Dit-Yan Yeung. 2015. Collaborative deep learning for recommender systems. In Proceedings of the 21th ACM SIGKDD International Conference on Knowledge Discovery and Data Mining. ACM, 1235–1244.
- [30] Hongwei Wang, Fuzheng Zhang, Min Hou, Xing Xie, Minyi Guo, and Qi Liu. 2018. Shine: Signed heterogeneous information network embedding for sentiment link prediction. In Proceedings of the Eleventh ACM International Conference on Web Search and Data Mining. ACM, 592–600.
- [31] Hongwei Wang, Fuzheng Zhang, Jialin Wang, Miao Zhao, Wenjie Li, Xing Xie, and Minyi Guo. 2018. RippleNet: Propagating User Preferences on the Knowledge Graph for Recommender Systems. In Proceedings of the 27th ACM International Conference on Information and Knowledge Management. ACM.
- [32] Hongwei Wang, Fuzheng Zhang, Xing Xie, and Minyi Guo. 2018. DKN: Deep Knowledge-Aware Network for News Recommendation. In Proceedings of the 2018 World Wide Web Conference on World Wide Web. International World Wide Web Conferences Steering Committee, 1835–1844.
- [33] Quan Wang, Zhendong Mao, Bin Wang, and Li Guo. 2017. Knowledge graph embedding: A survey of approaches and applications. *IEEE Transactions on Knowledge and Data Engineering* 29, 12 (2017), 2724–2743.
- [34] Ruoxi Wang, Bin Fu, Gang Fu, and Mingliang Wang. 2017. Deep & Cross Network for Ad Click Predictions. In *Proceedings of the ADKDD'17*. ACM, 12.
- [35] Zhen Wang, Jianwen Zhang, Jianlin Feng, and Zheng Chen. 2014. Knowledge graph and text jointly embedding. In Proceedings of the 2014 conference on empirical methods in natural language processing (EMNLP). 1591–1601.
- [36] Ruobing Xie, Zhiyuan Liu, and Maosong Sun. 2016. Representation Learning of Knowledge Graphs with Hierarchical Types.. In *IJCAI*. 2965–2971.
- [37] Ya Xue, Xuejun Liao, Lawrence Carin, and Balaji Krishnapuram. 2007. Multitask learning for classification with dirichlet process priors. *Journal of Machine Learning Research* 8, Jan (2007), 35–63.
- [38] Jason Yosinski, Jeff Clune, Yoshua Bengio, and Hod Lipson. 2014. How transferable are features in deep neural networks?. In Advances in Neural Information Processing Systems. 3320–3328.
- [39] Xiao Yu, Xiang Ren, Yizhou Sun, Quanquan Gu, Bradley Sturt, Urvashi Khandelwal, Brandon Norick, and Jiawei Han. 2014. Personalized entity recommendation: A heterogeneous information network approach. In Proceedings of the 7th ACM International Conference on Web Search and Data Mining. 283–292.
- [40] Fuzheng Zhang, Nicholas Jing Yuan, Defu Lian, Xing Xie, and Wei-Ying Ma. 2016. Collaborative knowledge base embedding for recommender systems. In Proceedings of the 22nd ACM SIGKDD International Conference on Knowledge Discovery and Data Mining. ACM, 353–362.
- [41] Wenlu Zhang, Rongjian Li, Tao Zeng, Qian Sun, Sudhir Kumar, Jieping Ye, and Shuiwang Ji. 2015. Deep model based transfer and multi-task learning for biological image analysis. In 21st ACM SIGKDD Conference on Knowledge Discovery and Data Mining, KDD 2015. Association for Computing Machinery.
- [42] Yu Zhang and Qiang Yang. 2017. A survey on multi-task learning. arXiv preprint arXiv:1707.08114 (2017).
- [43] Yu Zhang and Dit-Yan Yeung. 2012. A convex formulation for learning task relationships in multi-task learning. arXiv preprint arXiv:1203.3536 (2012).
- [44] Yu Zhang and Dit-Yan Yeung. 2014. A regularization approach to learning task relationships in multitask learning. ACM Transactions on Knowledge Discovery from Data (TKDD) 8, 3 (2014), 12.
- [45] Huan Zhao, Quanming Yao, Jianda Li, Yangqiu Song, and Dik Lun Lee. 2017. Metagraph based recommendation fusion over heterogeneous information networks. In Proceedings of the 23rd ACM SIGKDD International Conference on Knowledge Discovery and Data Mining. ACM, 635–644.
- [46] Huaping Zhong, Jianwen Zhang, Zhen Wang, Hai Wan, and Zheng Chen. 2015. Aligning knowledge and text embeddings by entity descriptions. In Proceedings of the 2015 Conference on Empirical Methods in Natural Language Processing. 267–272.
- [47] Qiang Zhou and Qi Zhao. 2016. Flexible Clustered Multi-Task Learning by Learning Representative Tasks. *IEEE Trans. Pattern Anal. Mach. Intell.* 38, 2 (2016), 266–278.