

This CVPR 2021 paper is the Open Access version, provided by the Computer Vision Foundation.

Except for this watermark, it is identical to the accepted version;
the final published version of the proceedings is available on IEEE Xplore.

This is the Pre-Published Version.

The following publication J. Liang, H. Zeng and L. Zhang, "High-Resolution Photorealistic Image Translation in Real-Time: A Laplacian Pyramid Translation Network," 2021 IEEE/CVF Conference on Computer Vision and Pattern Recognition (CVPR), Nashville, TN, USA, 2021, pp. 9387-9395 is available at https://doi.org/10.1109/CVPR46437.2021.00927.

High-Resolution Photorealistic Image Translation in Real-Time: A Laplacian Pyramid Translation Network

Jie Liang^{1,2}*, **Hui Zeng**^{1,2}* and **Lei Zhang**^{1,2}†

The HongKong Polytechnic University, ²DAMO Academy, Alibaba Group {csjliang, cshzeng, cslzhang}@comp.polyu.edu.hk

Abstract

Existing image-to-image translation (I2IT) methods are either constrained to low-resolution images or long inference time due to their heavy computational burden on the convolution of high-resolution feature maps. In this paper, we focus on speeding-up the high-resolution photorealistic I2IT tasks based on closed-form Laplacian pyramid decomposition and reconstruction. Specifically, we reveal that the attribute transformations, such as illumination and color manipulation, relate more to the low-frequency component, while the content details can be adaptively refined on high-frequency components. We consequently propose a Laplacian Pyramid Translation Network (LPTN) to simultaneously perform these two tasks, where we design a lightweight network for translating the low-frequency component with reduced resolution and a progressive masking strategy to efficiently refine the high-frequency ones. Our model avoids most of the heavy computation consumed by processing high-resolution feature maps and faithfully preserves the image details. Extensive experimental results on various tasks demonstrate that the proposed method can translate 4K images in real-time using one normal GPU while achieving comparable transformation performance against existing methods. Datasets and codes are available: https://github.com/csjliang/LPTN.

1. Introduction

Image-to-image translation (I2IT, [11, 26, 31]), which aims to translate images from a source domain to a target one, has gained significant attention. Recently, photorealistic I2IT has been attracting increasing interest in various practical tasks, *e.g.*, transferring images among different daytimes or seasons [11] or retouching the illumination and color of images to improve their aesthetic quality [4].

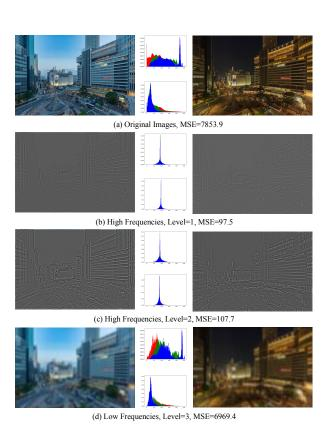


Figure 1. (a) Images of a scene captured at different daytimes and $(b\sim d)$ the Laplacian pyramids (figures in $(c\sim d)$ are resized for better visualization). As shown by the MSE and the Histograms, the differences between the day and night images are dominated in the low-frequency components (d).

Different from the general I2IT problem, the key challenge of the practical photorealistic I2IT task is to keep efficiency and avoid content distortions when handling high-resolution images.

To achieve faithful translations, most traditional methods [16, 29, 33] employ an encoding-decoding paradigm which maps the input image into a low-dimensional latent space, followed by reconstructing the output from a translated latent code. However, these methods are naturally lim-

^{*}Equal contribution.

 $^{^{\}dagger}\text{Corresponding}$ author. This work is supported by the Hong Kong RGC RIF grant (R5001-18).

ited to low-resolution applications or time-consuming inference models [16, 19, 21, 25, 29, 33], which is far from practical. The main reason is that the model needs to manipulate the image globally using deep networks, yet directly convolving a high-resolution image with sufficient channels and large kernels demands heavy computational cost. There are some developments in pruning and boosting the inference models [13, 17, 20], yet a shallow network can hardly fulfill the requirements of reconstructing complex content details from a low-dimensional latent space to a high-resolution image. To generate a photorealistic translation, recent researches [10, 14, 15] have also been focusing on disentangling the contents and attributes of both domains in a data-driven manner. Nevertheless, the irreversible down- and up-sampling operations in these models still involves heavy convolutions on high-resolution feature maps, sacrificing the efficiency of the inference model.

Inspired by the reversible and closed-form frequencyband decomposition framework of a Laplacian pyramid (LP, [1]), we reveal that the domain-specific attributes, e.g., illuminations or colors, of a photorealistic I2IT task are mainly exhibited on the low-frequency component. In contrast, the content details relate more to higher-frequency components, which can be adaptively refined according to the transformation of the visual attributes. As shown in Figure 1, for a pair of images with the same scene yet captured at different daytimes, the mean squared errors (MSE) between the high-frequency components (b-c) of the two domains are much smaller (about 1/71 and 1/65) than that between the low-frequency components (d). Similar findings can be observed from the histograms and visual appearance. Figure 1 (b-c) also demonstrate that the higher-frequency subimages are with tapering resolutions, while different levels show pixel-wise correlations and exhibit similar textures. Such properties allow an efficient masking strategy for adjusting the content details accordingly.

Based on the above observations, in this paper, we propose a fast yet effective method termed the Laplacian Pyramid Translation Network (LPTN) to improve efficiency while keeping the transformation performance for photorealistic I2IT tasks. In specific, we build a lightweight network with cascaded residual blocks on top of the lowfrequency component to translate the domain-specific attributes. To fit the manipulation of the low-frequency component and reconstruct the image from an LP faithfully, we refine the high-frequency components adaptively yet avoid heavy convolutions on high-resolution feature maps to improve the efficiency. Therefore, we build another tiny network to calculate a mask on the smallest high-frequency component of the LP and then progressively upsample it to fit the others. The framework is trained end-to-end in an unsupervised manner via adversarial training strategy.

The proposed method offers multiple advantages.

Firstly, we are the first to enable photorealistic I2IT on 4K resolution images in real-time. Secondly, given the lightweight and fast inference model, we still achieve comparable or superior performance on photorealistic I2IT applications in terms of transformation capacity and photorealism. Both qualitative and quantitative results demonstrate that the proposed method performs favorably against state-of-the-art methods.

2. Related Work

2.1. Photorealistic Image Translation

Most existing I2IT methods [10,16,19,23,33,34] include three main steps as follows: 1) encoding the image into a low-dimensional latent space; 2) translating the domainspecific attributes in the latent space and 3) reconstructing the image via a deep decoder. Recent researchers attempt to alleviate the space burden and improve the time efficiency of the I2IT models [3,8,13,17,20,29,32]. For example, to allow translation on high-resolution images, Wang et al. [29] proposed a coarse-to-fine generation pipeline where a low-resolution translation is learned first and then expanded progressively to higher-resolution. However, it is computationally expensive due to the direct optimization of high-resolution images. There are also some speedingup frameworks in the photorealistic style transfer community. Specifically, instead of conducting iterative forward and backward processes [7], researchers proposed to learn a feed-forward network to approximate the optimization process [3, 13, 17]. Nevertheless, the encoding and decoding steps may introduce structural distortions due to the tradeoff between efficiency and effectiveness.

To enhance the faithfulness of a fast stylization, Li et al. [20] took advantage of the spatial propagation network [24], which however can hardly be extended to highresolution applications. Recent developments [6, 10, 15, 19, 22, 28, 30] also focus on disentangling the factors of data variations based on second-order statistics. For example, Huang et al. [14] proposed an adaptive instance normalization which normalizes the content latent code using the mean and standard deviation of the style. To allow a photorealistic translation according to a given reference, Luan et al. [25] designed a novel loss on preserving the local structure of the given content image. In addition, Li et al. [21] proposed a smoothing process based on per-pixel affinities on top of the original transformation stage. Furthermore, Yoo et al. [30] introduced a wavelet pooling strategy to approximate the average pooling yet with a mirroring unpooling operation. Nevertheless, these methods are computationally expensive on high-resolution tasks, e.g., costing a few seconds on an HD image. In addition, they need a reference image to manipulate the style of each input. In contrast, the I2IT methods including the proposed LPTN mod-

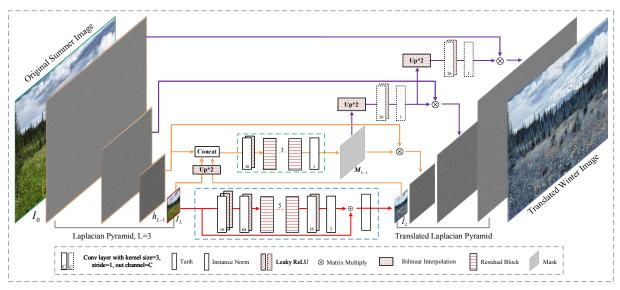


Figure 2. Pipeline of the proposed LPTN algorithm. Given a high-resolution image $I_0 \in \mathbb{R}^{h \times w \times 3}$, we first decompose it into a Laplacian pyramid (e.g., L=3). Red arrows: For the low-frequency component $I_L \in \mathbb{R}^{\frac{h}{2^L} \times \frac{w}{2^L} \times c}$, we translate it into $\hat{I}_L \in \mathbb{R}^{\frac{h}{2^L} \times \frac{w}{2^L} \times c}$ using a lightweight network. Brown arrows: To adaptively refine the high-frequency component $h_{L-1} \in \mathbb{R}^{\frac{h}{2^{L-1}} \times \frac{w}{2^{L-1}} \times c}$, we learn a mask $M_{L-1} \in \mathbb{R}^{\frac{h}{2^{L-1}} \times \frac{w}{2^{L-1}} \times 1}$ based on both high- and low-frequency components. Purple arrows: For the other components with higher resolutions, we progressively upsample the learned mask and finetune it with lightweight convolution blocks to maintain the capacity of a photorealistic reconstruction.

els the visual attributes based on the overall distribution of the training data, which thus need only the input image in the testing stage.

2.2. Laplacian Pyramid

Laplacian pyramid (LP) [1] is a long-standing technique on image processing. The main idea of the LP method [1] is to linearly decompose an image into a set of high- and low-frequency bands, from which the original image can be exactly reconstructed. In specific, given an arbitrary image I_0 of $h \times w$ pixels, it firstly calculates a low-pass prediction $I_1 \in \mathbb{R}^{\frac{h}{2} \times \frac{w}{2}}$ where each pixel is a weighted average of the neighboring pixels based on a fixed kernel. To allow a reversible reconstruction, the LP records the high-frequency residual h_0 as $h_0 = I_0 - \hat{I}_0$, where \hat{I}_0 denotes the upsampled image from I_1 . To further reduce the sample rate and image resolution, LP iteratively conducts the above operations on I_1 to get a sequence of low- and high-frequency components.

The hierarchical structure of the LP paradigm inspires several recent CNN-based image processing works such as image generation [5], super-resolution [18] and semantic segmentation [9]. For example, in order to generate high-quality images, Denton *et al.* [5] trained multiple generators on the components of an LP. In addition, Lai *et al.* [18] follows the Laplacian pyramid reconstruction process to progressively reconstruct the high-frequency (also high-resolution) components for image super-resolution. Its

computation and memory cost grows dramatically with the increase of resolution due to the intensive convolutions on high-resolution components. In contrast, we tackle the photorealistic I2IT problem and reveal that the task can be done by simultaneously translating the illuminations and colors at low-freq and refining slightly the details at high-freq to avoid computationally intensive convolutions. Accordingly, an efficient refining module on high-freq components is designed, allowing a real-time implementation on 4K images.

3. Laplacian Pyramid Translation Network

3.1. Framework Overview

We propose an end-to-end framework, namely the Laplacian Pyramid Translation Network (LPTN), to reduce the computational burden and simultaneously keep the transformation performance for photorealistic I2IT tasks. The pipeline of the proposed LPTN is shown in Figure 2.

As shown in the figure, given an image $I_0 \in \mathbb{R}^{h \times w \times 3}$, we first decompose it into an Laplacian pyramid, obtaining a set of band-pass components denoted by $H = [h_0, h_1, \cdots, h_{L-1}]$ and a low-frequency residual image I_L , where L is the number of decomposed levels of the LP. The components of H have tapering resolutions from $h \times w$ to $\frac{h}{2^{L-1}} \times \frac{w}{2^{L-1}}$, while I_L has $\frac{h}{2^L} \times \frac{w}{2^L}$ pixels. Such a decomposition is invertible where the original image can be reconstructed by a sequence of mirror operations. According to Burt and Adelson [1], H is highly decorrelated where

the light intensity of most pixels is close to 0 except for the detailed textures of the image. At the same time, the low-pass filtered I_L is blurred where each pixel is averaged by the neighboring pixels via an octave Gaussian filter. As a result, I_L reflects the global attributes of an image in a content-independent manner.

Inspired by the above properties of LP, we propose to translate mainly on I_L to manipulate the illuminations or colors, while refining H adaptively to avoid artifacts in reconstruction. In addition, we progressively refine the higher-resolution component conditioned on the lower-resolution one. The LPTN framework is therefore composed of three parts. First, we translate the low-resolution I_L into I_L using deep convolutions. Second, we learn a mask on top of the concatenation of $[h_{L-1}, up(I_L), up(\hat{I}_L)]$, where $up(\cdot)$ denotes a bilinear upsampling operation. The mask is then multiplied to h_{L-1} to refine the high-frequency component of level L-1. Third, to further refine the other components with higher resolutions, we propose an efficient and progressive upsampling strategy. At each level from l = L - 2 to l = 0, we first upsample the mask of the last level and then learn a lightweight convolution to slightly finetune the mask. We introduce these modules in detail in the following sections.

3.2. Translation on Low-Frequency Component

The inherent properties of LP, including the separation of textures and visual attributes, and the capability of a reversible reconstruction, can benefit the photorealistic I2IT task. For general I2IT tasks with texture manipulations, the domain-specific attributes are represented in the latent space powered by a deep encoding-decoding network. In contrast, for the task of photorealistic I2IT, we observe that the domain-specific attributes are mainly about illuminations or colors, which can be extracted using fixed kernels in an efficient way. As shown in Figure 1, for example, the domain-specific visual attributes of the day-to-night translation task are mainly exhibited in the low-frequency component, while the high-frequency ones relate more to the textures. Consequently, we can translate the domain-specific attributes on the low-frequency component with a downscaled resolution, reducing largely the computational complexity against the general I2I methods.

As shown in Figure 2, given I_L with a reduced resolution, we first extend the feature map channel-wisely using a 1×1 convolution. Then, we stack 5 residual blocks on top of the extended feature map. For each residual block, two convolutions with kernel size being 3 and stride being 1 are conducted, each is followed by a leaky ReLU. After that, we reduce the channels of the feature maps back to c to get the translated results \hat{I}_L , where c denotes the number of channels of the given image. The output is finally added to the original inputs followed by a Tanh activation layer.

Traditional I2IT algorithms also conduct transformation at a low-dimensional space via a cascade of residual blocks. However, the proposed model shows advantages against these methods in the following ways. 1) On time and space efficiency: The decomposition of high- and low-frequency components in an LP is based on a fixed kernel and a simple convolution operation, it is therefore efficient and free of learning from images. Such a strategy is based on a prior knowledge that the photorealistic I2IT task requires to manipulate illuminations and colors while slightly refining the textures accordingly. In contrast, traditional methods access to the low-dimensional latent space via auto-encoders with heavy convolutions on the whole image, which limits their applications to high-resolution tasks. 2) On the disentanglement and reconstruction effectiveness: The separation of different frequency bands in an LP is simple and effective for disentangling and reconstructing an image, as shown in Figure 1. In contrast, a learning-based auto-encoder in general methods may suffer from a trade-off between the model size and disentanglement/reconstruction effectiveness.

3.3. Refinement of High-Frequency Components

To allow a faithful reconstruction when manipulating domain-specific attributes, the high-frequency components $H = [h_0, h_1, \cdots, h_{L-1}]$ should also be refined according to the transformation from I_L to \hat{I}_L . In this section, we propose to learn a mask for h_{L-1} and progressively expand the mask to refine the rest of high-frequency components according to the intrinsic characteristic of LP.

According to the analysis in Section 3.1, we have $h_{L-1} \in \mathbb{R}^{\frac{h}{2^{L-1}} \times \frac{w}{2^{L-1}} \times c}$ and I_L , $\hat{I}_L \in \mathbb{R}^{\frac{h}{2^L} \times \frac{w}{2^L} \times c}$. We first upsample I_L and \hat{I}_L with bilinear operations to match the resolution of h_{L-1} . Then, we concatenate $[I_L, \hat{I}_L, h_{L-1}]$ and feed it into a tiny network with the same architecture as shown in Figure 2. The output channel of the last convolution layers is set to 1 in this network.

The output of the network $M_{L-1} \in \mathbb{R}^{\frac{h}{2L-1} \times \frac{w}{2L-1} \times 1}$ is considered as a per-pixel mask of the h_{L-1} . As shown in Figure 1, for image pairs in two domains, the high-frequency components on the same level only differ slightly in terms of the global brightness. Therefore, the masks can be interpreted as a global adjustment which is relatively easier to be optimized than the mixed-frequency images. Consequently, we refine the h_{L-1} by:

$$\hat{h}_{L-1} = h_{L-1} \otimes M_{L-1},\tag{1}$$

where \otimes denotes the pixel-wise multiplication.

We then progressively upsample the per-pixel mask M_{L-1} to a set of masks $[M_{L-2},\cdots,M_1,M_0]$ with resolutions from $\frac{h}{2^{L-2}} \times \frac{w}{2^{L-2}} \times 1$ to $h \times w \times 1$ to match the rest high-frequency components. As shown in Figure 2, M_{L-1} is expanded with a scale factor of 2 using bilinear interpolation, followed by an optional lightweight convolution

block for fine-tuning. The result of this stage, *i.e.*, M_{L-2} , is then progressively upsampled until M_0 is generated. Consequently, we can refine all the high-frequency components of the LP using the same operations as in Eq. (1) and get the result set $[\hat{h}_0, \hat{h}_1, \cdots, \hat{h}_{L-1}]$. The result image \hat{I}_0 is then reconstructed using the translated \hat{I}_L and the refined $[\hat{h}_0, \hat{h}_1, \cdots, \hat{h}_{L-1}]$.

To demonstrate the effectiveness of the bilinear interpolation on upsampling the masks, let's recap the construction of an LP. As mentioned in Section 2.2, given the low-frequency image of the l-th level, i.e., I_l , we have $h_l = I_l - T(C(I_l))$ where C and T denote convolution and transpose convolution with the same low-pass kernel. On the next level, we have $h_{l+1} = I_{l+1} - T(C(I_{l+1})) =$ $C(I_l) - T(C(C(I_0)))$ since $I_{l+1} = C(I_l)$. The closedform convolution operation C with the 2D low-pass kernel derived from [1, 4, 6, 4, 1] approximates the average pooling with a receptive field of 5. Figure 1 demonstrates that the difference between the high-frequency components of the two images is small and only the global tone has a big difference. As a result, a bilinear upsampling and a lightweight convolution are capable to simultaneously reverse the down-sampling process and manipulate the global intensity of the mask. Compared with those directly convolute the large-scale high-frequency components, the above mentioned progressive masking strategy can save computational resources to a large extent.

3.4. Learning criteria

The proposed LPTN is trained in an unsupervised scenario by optimizing a reconstruction loss \mathcal{L}_{recons} as well as an adversarial loss \mathcal{L}_{adv} on the image space. To encourage a faithful translation and refinement, we let $\mathcal{L}_{recons} = \|I_0 - \hat{I}_0\|_2^2$ given the input image I_0 and the translated result \hat{I}_0 . Besides, the \mathcal{L}_{adv} is computed based on the LS-GAN objective [27] and a multi-scale discriminator [29] to match the target distribution. Specifically, we train the generator G (including both low- and high-frequency modules) to minimize $E_{I_0 \sim p_{data}(I_0)}[D(G(I_0) - 1)^2]$, and train a discriminator D to minimize $E_{\widetilde{I}_0 \sim p_{data}(\widetilde{I}_0)}[D(G(I_0) - 1)^2] + E_{I_0 \sim p_{data}(I_0)}[D(G(I_0))^2]$. Like [27], the D has 3 components with identical network structure on 3 image scales. The total loss is calculated as follows: $\mathcal{L} = \mathcal{L}_{recons} + \lambda \mathcal{L}_{adv}$, where λ balances the two losses.

4. Experiment

4.1. Setup

Datasets: To extend the I2IT task to a high-resolution scenario, we collect two unpaired datasets from Flickr* with random resolutions from $1080p (1920 \times 1080)$ to 4K

 (3840×2160) . One of them is regarding the day—night translation task (with 1035 day photos and 862 night photos) while the other is about the summer—winter translation task (with 1173 summer photos and 1020 winter photos). Examples of the training images are shown in the supplementary material.

In addition, to quantitatively evaluate the proposed method, we conduct experiments on the MIT-Adobe fiveK dataset [2] which contains 5,000 untouched images and the corresponding manually-retouched targets given by photographic experts. We use the targets given by expert C following the existing works [4], while we employ 4,500 images for training and the rest 500 pairs for evaluation. Note we only use the paired samples to calculate the quantitative metrics in the testing stage.

Hyper-Parameters: We use an Adam optimizer with the learning rate being $1e^{-4}$. The weight of the losses is set to be $\mathcal{L}_{recons}: \mathcal{L}_{adv} = 10:1$.

Compared Methods: We compare our method with both unpaired I2IT methods, *i.e.*, CycleGAN [33], UNIT [23] and MUNIT [15] and unpaired photo retouching methods, *i.e.*, the White-box [12] and DPE [4]. Qualitative and quantitative comparisons are reported in Section 4.3 and Section 4.4, respectively.

4.2. Ablation Study

Effectiveness of Specific Modules: We visualize the effectiveness of different modules (the refinement of highfrequency components and the instance normalization when translating the low-frequency component) in Figure 3. On one hand, as shown in the third column of the figure, the progressive refinement of the high-frequency components is effective in preserving the texture details. When we remove these refinement modules, although the visual attributes (in this task, illuminations and colors, etc.) are successfully translated, many regions suffer from blurring effects and the PSNR is thus reduced to 20.87. This is mainly caused by the dis-match between the translated low-frequency component and the nearly unchanged high-frequency ones. On the other hand, as shown in the fourth column of the figure, the instance norm is required when translating the lowfrequency component. If we manipulate the attributes with no normalization process, the translation will be excessive and lead to over-sharpened results. As shown in the top row, many undesired details on the face are produced. In contrast, LPTN achieves a natural and photorealistic translation, which results in a comparable PSNR with the stateof-the-art unpaired photo retouching methods.

Selection of the Number of Levels: We validate the influence of the number of levels L on the photo retouching task. As shown in the last three rows of Table 1, the model achieves the best performance on all tested resolutions when L=3. At the same time, as shown in the Ta-

^{*}https://www.flickr.com/



Figure 3. Ablation study toward the model structures on the photo retouching task. The images in the third column are generated without the refinement modules of the high-frequency components, while the images in the fourth column are generated by removing the instance norm layer when translating the low-frequency component. The PSNRs are the average of 500 test images under the specific setting.

ble 2, the LPTN consumes more time with L=3 than that with L=4 or L=5. Actually, there is a trade-off between the time consumption and the performance, which is determined by the number of levels of the LP. However, the proposed LPTN is robust when increasing the parameter L to reduce the computational burden. Take the task on 1080p images as an example, the PSNR of the LPTN is just reduced from 22.09 to 21.95 when the L is increased from 3 to 5, yet the model achieves a speed-up of more than $\times 2$ and takes about 1/16 of memory usage. This result validates that domain-specific attributes are presented in a relatively low-dimensional space.

4.3. Visual Comparisons

Photorealistic I2IT: We compare the visual performance on various photorealistic I2IT tasks, *i.e.*, (a) day \rightarrow night, (b) summer \rightarrow winter and (c) photo retouching, in Figure 4. This experiment is conducted on 1080p resolution considering the memory limitation of the CycleGAN, UNIT, and MUNIT. As shown in the figure, the proposed LPTN performs favorably against these three methods on both the photorealism and translation performance, while the LPTN is the only one that can be extended to higher resolution tasks (*e.g.*, 4K).

In specific, for the day \rightarrow night task as shown in Figure 4 (a), the LPTN translates the inputted day image into a dark night and shows little texture distortion. The geometric structure of the zoomed-in regions, *i.e.*, a part of clouds and building, is well preserved in the translated results. Meanwhile, the global tone of the image is modified into a dark night style. The CycleGAN, which also achieves a dark tone, shows the second-best performance among these methods. However, it introduces many visible distortions, *e.g.*, the cloud in the red box is transformed into many light spots while the ambient sky is in pure black. There are also some artifacts on top of the building as shown

in the yellow box. The structural distortions and artifacts in the results of CycleGAN may be caused by the insufficient reconstruction capability of the decoder given a relatively high-resolution application. In contrast, LPTN achieves the encoding-decoding process via a closed-form filtering, which can be extended to higher resolutions, *e.g.*, 4K, with negligible performance reduction. Similar conclusions can be made on the (b) summer—winter and the (c) photo retouching tasks.

We compare the proposed LPTN with traditional I2IT methods, *i.e.*, CycleGAN, UNIT, and MUNIT, to demonstrate the advantages of our method. Generally, traditional ones are based on auto-encoder frameworks with mainly three steps: 1) disentangling the contents and attributes on a low-dimensional latent space via an encoding process; 2) translating the latent attribute code via residual blocks; 3) reconstructing the image from the translated attribute code via a decoder mirroring the encoding process. Actually, the ability to reconstruct contents is modeled by the network parameters of the auto-encoder. As a result, these methods can hardly be extended to high-resolution tasks or be applied to photorealistic scenarios due to the expensive computational cost.

Instead of a parameterized encoding and decoding framework, the proposed LPTN decomposes the image into different frequency bands with tapering resolutions via a closed-form operation. The decomposed components are validated to be effective to represent the domain-specific attributes and content textures (as shown in Figure 1). Consequently, the image can be easily reconstructed in a closed-form (note that the decomposition and reconstruction cost less than 2ms for a 4K image with L=4). As shown in Figure 2, most computation resources are allocated to translate the low-frequency component at the smallest resolution and to calculate the adaptive mask at the second-smallest resolution. Therefore, the proposed LPTN can be easily ex-




Figure 4. Visual comparisons among different I2IT methods, *i.e.*, CycleGAN, UNIT, MUNIT and the proposed LPTN, on three different I2I tasks. The red and yellow boxes in (a) and (b) zoom in the particular regions for a better observation.

tended to higher resolution applications with linear growth of time consumption.

Considering the inherent property of the Laplacian pyramid, the proposed LPTN cannot handle the problem generating novel content details, *e.g.*, synthesizing Cityscapes images from its semantic segmentation labels. Actually, existing methods such as pix2pix perform well on this task by modeling the visual contents in a deep network, which depends on pixel-wise supervision and have a drastic demand for computational resources. A major limitation of our method is about the processing of high frequency (HF) components. Our progressive masking strategy saves much computation but may introduce halo artifacts in the day to night task. A feasible solution is to leverage the sparsity property of HF components, and employ sparse convolution on HF components to achieve more flexible translation while maintaining high efficiency.

4.4. Quantitative Examinations

In this section, we quantitatively compare the LPTN to the state-of-the-art methods on photo retouching regarding the PSNR/SSIM and time consumption.

Performance: To test the performance on matching the manually retouched targets, we conduct three groups of experiments with the resolution being 480p, 1080p and origi-

Table 1. Quantitative comparison on the MIT Adobe FiveK dataset (the photo retouching task). The N.A. denotes that the result is not applicable due to the limitation of computational resources.

Methods	480p		1080p		original	
	PSNR	SSIM	PSNR	SSIM	PSNR	SSIM
CycleGAN [33]	20.98	0.831	20.86	0.846	N.A.	N.A.
UNIT [23]	19.63	0.811	19.32	0.802	N.A.	N.A.
MUNIT [15]	20.32	0.829	20.28	0.815	N.A.	N.A.
White-Box [12]	21.32	0.864	21.26	0.872	21.17	0.875
DPE [4]	21.99	0.875	21.94	0.885	N.A.	N.A.
LPTN, $L=3$	22.12	0.878	22.09	0.883	22.02	0.879
LPTN, $L=4$	22.10	0.872	22.03	0.870	21.98	0.862
LPTN, $L=5$	21.94	0.866	21.95	0.858	21.89	0.862

nal size (ranging from 3000×2000 to 6000×4000), respectively. As shown in Table 1, the proposed LPTN performs favorably against both the general I2IT and the photo retouching methods. For the photo retouching task defined in the fiveK dataset, the main difference between the inputs and targets lies in the global tone (regarding colors or illuminations, etc.) of the image. The general I2IT methods translate the global tone satisfactorily yet perform badly on

Table 2. Comparison about the time consumption (in seconds) of different inference models. Each result is an average of 50 tests, where the N.A. denotes that the method cannot handle the image of specific resolution on a GPU with 11G RAM.

Methods	480p	1080p	2K	4K
CycleGAN [33]	0.325	0.562	N.A.	N.A.
UNIT [23]	0.294	0.483	N.A.	N.A.
MUNIT [15]	0.336	0.675	N.A.	N.A.
White-Box [12]	2.846	5.123	6.542	9.785
DPE [4]	0.032	0.091	N.A.	N.A.
$\begin{array}{c} \textbf{LPTN}, L=3\\ \textbf{LPTN}, L=4\\ \textbf{LPTN}, L=5 \end{array}$	0.003	0.012	0.043	0.082
	0.002	0.007	0.015	0.033
	0.0008	0.005	0.011	0.016

reconstructing the details as shown in Figure 4 (c). The main reason is that the fiveK dataset is relatively small but contains various scenes in the testing set so that the decoder can hardly learn a reverse mapping against the encoder on all visual scenes. For the photo retouching methods such as DPE [4], in contrast, a skip connection between the input and output is added to improve the reconstruction performance. However, the connection may also bring the unaesthetic visual attributes of the input images to the outputs caused by an unsatisfactory disentanglement of domain-invariant contents and domain-specific attributes. Thanks to the full decomposition and the preservation of reconstruction capacity by adaptively refining the high-frequency components, the proposed LPTN performs well on the photo retouching task.

Running Time: As shown in Table 2, the proposed LPTN outperforms other methods regarding the time consumption performance by a large gap, e.g., achieves about $\times 80$ speedup against the CycleGAN on 1080p images when L=4, and runs on 4K images in real-time when L=5. According to Figure 2, the main optimization-based computations of the proposed method are concentrated on translating the low-frequency component I_L and learning the mask for the last high-frequency component h_{L-1} , where both I_L and h_{L-1} are of low-resolution. For example, to translate an 1080p image ($I_0 \in \mathbb{R}^{1920\times 1080\times 3}$) with L=4, we have $I_L \in \mathbb{R}^{120\times 67\times 3}$ and $h_{L-1} \in \mathbb{R}^{240\times 135\times 3}$. Besides, thanks to the spatial correlations among the high-frequency components, the generation of higher-resolution masks is efficient since they only include a bilinear interpolation operation and two convolutional layers.

4.5. User Study

To evaluate the overall performance of the translation regarding both the photorealism and transformation effects, we perform a user study based on human perception. In specific, we randomly select 20 samples for the photore-

Table 3. User preference toward photorealistic day→night translation task. Participants are required to select out the most realistic and aesthetically pleasing result among the four methods. The images are shown in random order in each test.

Visual Metrics	CycleGAN	UNIT	MUNIT	LPTN
Photorealism	16.4%	2.3%	3.0%	78.3%
Aesthetic	21.3%	12.7%	8.5%	57.5%

alistic day→night and summer→winter translation tasks, respectively, and collect the translated results of the compared methods. A group of 20 participants are required to answer the following two questions after seeing the inputted images and all the compared results: 1) Photorealism: given the input image, which result is the most realistic one? 2) Transformation effectiveness: given the input image, which result is translated to the target style mostly? The results are summarized in Table 3. For example, the proposed LPTN achieves a score of 78.3% and 50.2% for the visual performance of photorealism and transformation effect on the day—night translation task, respectively. The results demonstrate that the proposed method performs better in preserving the content details and translating the images into target styles. The other three methods do not perform well on this subjective task since there are visible structural distortions and artifacts of their results. Some participants (22.5%) prefer the output of CycleGAN regarding the transformation effect. Such preference mainly happens in those scenes that do not contain abundant detail textures, e.g., scenes consisting of a large area of sky or sea. Similar performance can be found in the summer \rightarrow winter translation task.

5. Conclusion

We proposed an highly-efficient framework for the photorealistic I2IT problem, which significantly reduces the computational burden when handling high-resolution images while simultaneously keeping the transformation performance. By using the Laplacian pyramid to decompose the input image, we disentangled the domain-specific visual attributes and the textures with tapering resolutions in an invertible manner and learned the translation and refinement networks on low-resolution components. A progressive masking strategy was then developed to adaptively refine the high-frequency components in order to generate a photorealistic result. The so-called Laplacian pyramid translation network (LPTN) was applied to a set of photorealistic I2IT tasks, exhibiting not only a much faster running speed but also comparable or superior translation performance. In particular, LPTN can run at real-time on 4K resolution images by using a desktop GPU.

References

- [1] Peter Burt and Edward Adelson. The laplacian pyramid as a compact image code. *IEEE Transactions on communications*, 31(4):532–540, 1983. 2, 3
- [2] Vladimir Bychkovsky, Sylvain Paris, Eric Chan, and Frédo Durand. Learning photographic global tonal adjustment with a database of input/output image pairs. In CVPR, 2011. 5
- [3] Dongdong Chen, Jing Liao, Lu Yuan, Nenghai Yu, and Gang Hua. Coherent online video style transfer. In *ICCV*, 2017. 2
- [4] Yu-Sheng Chen, Yu-Ching Wang, Man-Hsin Kao, and Yung-Yu Chuang. Deep photo enhancer: Unpaired learning for image enhancement from photographs with GANs. In CVPR, 2018. 1, 5, 7, 8
- [5] Emily L Denton, Soumith Chintala, Rob Fergus, et al. Deep generative image models using a laplacian pyramid of adversarial networks. In *NeurIPS*, 2015. 3
- [6] Yaroslav Ganin and Victor Lempitsky. Unsupervised domain adaptation by backpropagation. In *ICML*, 2015.
- [7] Leon A Gatys, Alexander S Ecker, and Matthias Bethge. Image style transfer using convolutional neural networks. In CVPR, 2016. 2
- [8] Michaël Gharbi, Jiawen Chen, Jonathan T Barron, Samuel W Hasinoff, and Frédo Durand. Deep bilateral learning for realtime image enhancement. ACM Transactions on Graphics, 36(4):118, 2017.
- [9] Golnaz Ghiasi and Charless C Fowlkes. Laplacian pyramid reconstruction and refinement for semantic segmentation. In ECCV, 2016. 3
- [10] Abel Gonzalez-Garcia, Joost van de Weijer, and Yoshua Bengio. Image-to-image translation for cross-domain disentanglement. In *NeurIPS*, 2018. 2
- [11] Judy Hoffman, Eric Tzeng, Taesung Park, Jun-Yan Zhu, Phillip Isola, Kate Saenko, Alexei A Efros, and Trevor Darrell. CyCADA: Cycle-consistent adversarial domain adaptation. In *ICML*, 2018. 1
- [12] Yuanming Hu, Hao He, Chenxi Xu, Baoyuan Wang, and Stephen Lin. Exposure: A white-box photo post-processing framework. *ACM Transactions on Graphics*, 37(2):26, 2018. 5, 7, 8
- [13] Haozhi Huang, Hao Wang, Wenhan Luo, Lin Ma, Wenhao Jiang, Xiaolong Zhu, Zhifeng Li, and Wei Liu. Real-time neural style transfer for videos. In CVPR, 2017.
- [14] Xun Huang and Serge Belongie. Arbitrary style transfer in real-time with adaptive instance normalization. In *ICCV*, 2017. 2
- [15] Xun Huang, Ming-Yu Liu, Serge Belongie, and Jan Kautz. Multimodal unsupervised image-to-image translation. In ECCV, 2018. 2, 5, 7, 8
- [16] Phillip Isola, Jun-Yan Zhu, Tinghui Zhou, and Alexei A Efros. Image-to-image translation with conditional adversarial networks. In CVPR, 2017. 1, 2
- [17] Justin Johnson, Alexandre Alahi, and Li Fei-Fei. Perceptual losses for real-time style transfer and super-resolution. In ECCV, 2016. 2
- [18] Wei-Sheng Lai, Jia-Bin Huang, Narendra Ahuja, and Ming-Hsuan Yang. Deep laplacian pyramid networks for fast and accurate super-resolution. In *CVPR*, 2017. 3

- [19] Hsin-Ying Lee, Hung-Yu Tseng, Jia-Bin Huang, Maneesh Singh, and Ming-Hsuan Yang. Diverse image-to-image translation via disentangled representations. In ECCV, 2018.
 2
- [20] Xueting Li, Sifei Liu, Jan Kautz, and Ming-Hsuan Yang. Learning linear transformations for fast image and video style transfer. In CVPR, 2019. 2
- [21] Yijun Li, Ming-Yu Liu, Xueting Li, Ming-Hsuan Yang, and Jan Kautz. A closed-form solution to photorealistic image stylization. In ECCV, 2018. 2
- [22] Alexander H. Liu, Yen-Cheng Liu, Yu-Ying Yeh, and Yu-Chiang Frank Wang. A unified feature disentangler for multi-domain image translation and manipulation. In *NeurIPS*, 2018.
- [23] Ming-Yu Liu, Thomas Breuel, and Jan Kautz. Unsupervised image-to-image translation networks. In NIPS, 2017. 2, 5, 7, 8
- [24] Sifei Liu, Shalini De Mello, Jinwei Gu, Guangyu Zhong, Ming-Hsuan Yang, and Jan Kautz. Learning affinity via spatial propagation networks. In *NeurIPS*, 2017.
- [25] Fujun Luan, Sylvain Paris, Eli Shechtman, and Kavita Bala. Deep photo style transfer. In CVPR, 2017.
- [26] Liqian Ma, Xu Jia, Stamatios Georgoulis, Tinne Tuytelaars, and Luc Van Gool. Exemplar guided unsupervised image-toimage translation with semantic consistency. In *ICLR*, 2019.
- [27] Xudong Mao, Qing Li, Haoran Xie, Raymond YK Lau, Zhen Wang, and Stephen Paul Smolley. Least squares generative adversarial networks. In *ICCV*, 2017. 5
- [28] Gilles Puy and Patrick Perez. A flexible convolutional solver for fast style transfers. In CVPR, 2019. 2
- [29] Ting-Chun Wang, Ming-Yu Liu, Jun-Yan Zhu, Andrew Tao, Jan Kautz, and Bryan Catanzaro. High-resolution image synthesis and semantic manipulation with conditional GANs. In CVPR, 2018. 1, 2, 5
- [30] Jaejun Yoo, Youngjung Uh, Sanghyuk Chun, Byeongkyu Kang, and Jung-Woo Ha. Photorealistic style transfer via wavelet transforms. In *ICCV*, 2019. 2
- [31] Rui Zhang, Tomas Pfister, and Jia Li. Harmonic unpaired image-to-image translation. In *ICLR*, 2019.
- [32] Richard Zhang, Jun-Yan Zhu, Phillip Isola, Xinyang Geng, Angela S Lin, Tianhe Yu, and Alexei A Efros. Real-time user-guided image colorization with learned deep priors. In SIGGRAPH, 2017. 2
- [33] Jun-Yan Zhu, Taesung Park, Phillip Isola, and Alexei A Efros. Unpaired image-to-image translation using cycleconsistent adversarial networks. In *ICCV*, 2017. 1, 2, 5, 7, 8
- [34] Jun-Yan Zhu, Richard Zhang, Deepak Pathak, Trevor Darrell, Alexei A Efros, Oliver Wang, and Eli Shechtman. Toward multimodal image-to-image translation. In *NeurIPS*, 2017. 2